

Outbreak Response Protocol: APPENDICES

PROCEDURES FOR RESPONDING TO DISEASE OUTBREAKS IN MINNESOTA

August 2022

Table of Contents

)(utbreak Response Protocol: APPENDICES	1
	Appendix 1a: Outbreak Detection	1
	Outbreaks are identified through two main mechanisms	1
	Details about Charta above	2
	Appendix 1b: Selected Diseases Reportable to the Minnesota Department of Health	3
	Reportable Diseases A-Z: Reportable Infectious Diseases (https://www.health.state.mn.us/diseases/reportable/disease.html)	3
	Appendix 2: Complaint Intake Form	4
	Appendix 3a: Submitting a Stool Sample to MDH (English)	8
	Appendix 3b: Submitting a Stool Sample to MDH (Spanish)	9
	Appendix 4: Patron Tennessen Warning	11
	Appendix 5: Patron Interview Form	12
	Appendix 6: Guidance for Writing Foodborne and Waterborne Outbreak Reports	14
	Appendix 7: Outbreak Classifications	17
	Etiologic Agent Classifications	17
	Transmission Route Classifications	17
	Appendix 8: MOU between the Minnesota Department of Health and the Minnesota Department of Agriculture Concerning the Investigation of Foodborne Illnesses	18
	Appendix 9: Statutory Authority Letter	22
	Appendix 10a: Employee Illness Screening Form for Norovirus (English)	23
	Instructions	23
	Appendix 10b: Employee Illness Screening Form for Norovirus (Hmong)	25
	Appendix 10c: Employee Illness Screening Form for Norovirus (Spanish)	27
	Appendix 10d: Employee Illness Screening Form for Norovirus (Somali)	29
	Appendix 10e: Employee Illness Screening Form for Salmonella (English)	31
	Instructions	31
	Appendix 10f: Employee Illness Screening Form for Salmonella (Hmong)	33
	Appendix 10g: Employee Illness Screening Form for Salmonella (Spanish)	35
	Appendix 10h: Employee Illness Screening Form for Salmonella (Somali)	37
	Appendix 11a: Employee Interview Norovirus (English)	39
	Appendix 11b: Employee Interview Norovirus (Spanish)	41
	Appendix 11c: Employee Interview Salmonella (English)	

Appendix 11d: Employee Interview Salmonella (Spanish)	. 47
Appendix 11e: Employee Interview Waterborne	. 50
Appendix 12a: Environmental Health Checklist When Responding to a Suspected Bacterial Intoxication Outbreak	
Appendix 12b: Environmental Health Checklist When Responding to Campylobacter Illness	53
Additional follow-up during outbreaks:	. 53
Appendix 12c: Environmental Health Checklist When Responding to a <i>Cryptosporidium</i> Outbreak	. 55
Appendix 12d: Environmental Health Checklist When Responding to a Single Hepatitis A Vi	
Appendix 12e: Environmental Health Checklist When Responding to a single Legionella cas with spa exposure	
Records review & discussions for management	. 59
Observations and spa check	. 59
${\bf Additional\ follow-up\ for\ establish ments\ with\ more\ than\ one\ sporadic\ case\ within\ a\ year\dots}$. 60
Appendix 12f: Environmental Health Checklist When Responding to a Norovirus Outbreak	. 61
Appendix 12g: Environmental Health Checklist When Responding to reports of Pseudomor Dermatitis (Hot Tub Rash)	
Records review & discussions for management	. 63
Observations and spa check	. 63
Appendix 12h: Environmental Health Checklist When Responding to a Salmonella Outbrea	
Employee Health	. 64
Customer and Menu/Food Information	. 64
Environmental Assessment	. 65
Cleaning, Sanitizing, Condemnation and Embargo	. 65
Communication	. 66
Appendix 12i: Environmental Health Checklist When Responding to a Vibrio infection	. 67
Additional follow-up during outbreaks:	. 68
Example of a receipt with matching oyster tags and invoices:	. 68
Appendix 13: Traceback Information Gathering Worksheet	. 70
Appendix 14: Resources	. 72

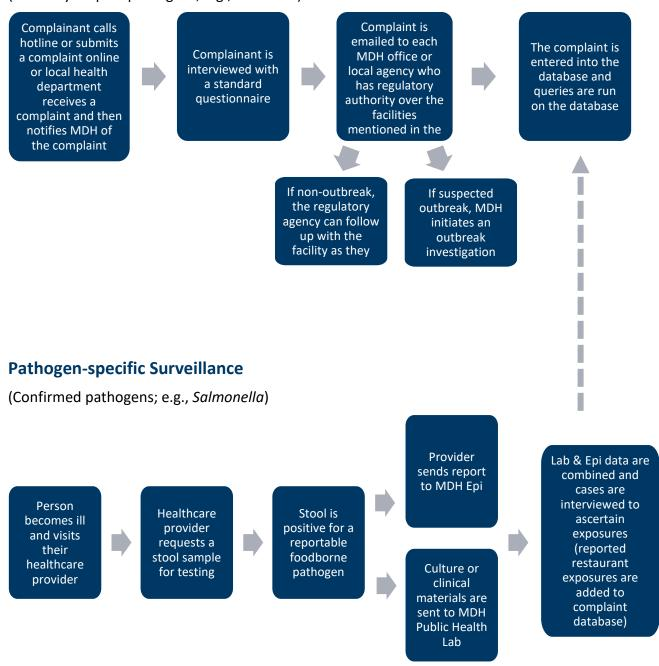


Appendix 1a: Outbreak Detection

Outbreaks are identified through two main mechanisms

Foodborne & Waterborne Illness Hotline

(Primarily suspect pathogens; e.g., norovirus)



Details about Charta above

Foodborne & Waterborne Illness Hotline

- 1. Complainant calls the hotline, submits a complaint online, or reaches out to their local health department (local health department notifies MDH of the complaint). Waterborne injury complaints and complaints received by restaurants should also be reported to the Health Department for investigation and possible follow-up.
- 2. Complainant is interviewed with a standard questionnaire
- 3. Complaint is emailed to each MDH office or local agency who has regulatory authority over the facilities mentioned in the complaint
 - a. If non-outbreak, the regulatory agency can follow up with the facility as they see fit or
 - b. If suspected outbreak, MDH initiates an outbreak investigation
- 4. The complaint is entered into the database and queries are run on the database
 - a. If suspected outbreak, MDH initiates an outbreak investigation

Pathogen-specific Surveillance

- 1. Person becomes ill and visits their healthcare provider
- 2. Healthcare provider requests a stool sample for testing
- 3. Stool is positive for a reportable foodborne pathogen
 - a. Provider sends report to MDH Epi and
 - b. Culture or clinical materials are sent to MDH Public Health Lab
- 5. Lab & Epi data are combined, and cases are interviewed to ascertain exposures (reported restaurant exposures are added to complaint database)



Appendix 1b: Selected Diseases Reportable to the Minnesota Department of Health

<u>Reportable Diseases A-Z: Reportable Infectious Diseases</u> (https://www.health.state.mn.us/diseases/reportable/disease.html)

Under Minnesota state law, health care practitioners, institutions, child care facilities, and camps are required to report some diseases to the Minnesota Department of Health. See Minnesota Rules, Chapter 4605 (https://www.revisor.mn.gov/rules/?id=4605) for more information.

Amebiasis (Entamoeba histolytica/dispar)

Botulism (Clostridium botulinum)

Campylobacteriosis (Campylobacter spp.)*

Cholera (Vibrio cholera)*

Cryptosporidiosis (Cryptosporidium spp.)*

Cyclosporiasis (Cyclospora spp.)*

Enteric Escherichia coli infection*

(*E. coli* O157:H7, other Shiga toxin-producing *E. coli*, enterohemorrhagic *E. coli*, enteropathogenic *E. coli*, enteroinvasive *E. coli*, enteroaggregative *E. coli*, enterotoxigenic *E. coli*, or other pathogenic *E. coli*)

Free-living amebic infection*

(Including Acanthamoeba spp., Naegleria fowleri, Balamuthia spp., Sappinia spp.)

Giardiasis (Giardia intestinalis)

Hemolytic uremic syndrome (HUS)*

Listeriosis (Listeria monocytogenes)*

Salmonellosis, including typhoid (Salmonella spp.)*

Shigellosis (Shigella spp.)*

Typhoid (Salmonella Typhi)*

Unusual or increased case incidence of any suspect infectious illness

Vibrio spp.*

Yersiniosis, enteric (Yersinia spp.)*

NOTE: This is not a complete list of diseases reportable to MDH.

^{*} Submission of clinical materials required.



Appendix 2: Complaint Intake Form

To obtain this document, please contact health.foodill@state.mn.us or 651-201-5655.

	Foodborne Illness Report Minnesota Department of Health Phone: (651) 201-5414 Fax: (651) 201-5082
Complaint date	::/ Hotline call: How you got # Tennessen:
Agency: Min	nesota Department of Health Reporter:
First Name;	Last Name: Age: Female
Address:	
Home phone: (Work phone: () Cell: ()
Establishmen	t that the complainant suspects:
Number of per	sons exposed: Number ill: How many households with illness:
Did complaina	nt call the establishment? : □Y □N If yes, who did they speak with:
*If a retail food	product is suspected, please fill out page 4 (Retail Food Product Complaint) in addition to the 4-day food history
Diarrhea 🗆	Time: Recovery:/ Time: Recovery:/ Time:
Diarrhea : " # of stools per Other sympto If yes, name a	Note
Diarrhea	Note
Diarrhea	Time: Recovery: Time: Recovery: Time:
# of stools per Other sympto If yes, name a Provider requ FOOD HISTO If only one perso If more than one Meal Time	Note
# of stools per Other sympto If yes, name a Provider requ FOOD HISTO If only one perso If more than one Meal Time	Note
Diarrhea T. # of stools per Other sympto If yes, name a Provider requ FOOD HISTO If only one perso If more than one Meal Time Brk:	Time: Recovery: Time: Time:
Diarrhea T. # of stools per Other sympto If yes, name a Provider requ FOOD HISTO If only one perso If more than one Meal Time Brk:	Time: Recovery: Time: Recovery: Time:
Diarrhea : " # of stools per Other sympto If yes, name a Provider requ FOOD HISTO If only one perso If more than one Meal Time Brk:	Time: Recovery:/ Time:
# of stools per Other sympto If yes, name a Provider requ FOOD HISTO If only one perso If more than one Meal Time Brk: Lun: Sup:	Time: Recovery:/ Time: Recovery:/ Time:

Meal Time	Date:/	Hours to Illness Onset
Brk:	location:	
	food/drinks:	
Lun:	location:	
	food/drinks:	
Sup:	location:	
	food/drinks:	
Other:	location: food/drinks:	
Meal Time	Date:/	Hours to Illuess Ouset
Brk:	location:	
	food/drinks:	
Lun:	location:	
	food/drinks:	
Sup:		
	food/drinks:	
Other:	location:food/drinks:	
Meal Time	Date:/	Hours to Illness Onset
Brk:	location:	
	food/drinks:	
Lun:	location:	
	food/drinks:	
Sup:	location:	
	food/drinks:	
Other:	location:food/drinks:	
Complainant oc	cupation: Daycare exposure: Y N	
	wimming in the past 2 weeks: Y N If yes, where Date:	1 1
-	ny well water in the past 2 weeks: Y N If yes, where	
_	ld members in the last week: Y N If yes, who	_//_
AGENCIES N	OTIFIED □ MDH-EHS □ MDH-District Office □ MN Dept of Ag □_FDA	□ USDA
□ Local Agen	ies:	
Comments		

First name:		
Address:	Phone:	
Illness Onset:/ Time:	Recovery:// 7	lime:
Vomiting □Y □N Onset://	Time: Recovery:/	Time:
Diarrhea 🗆 Y 🗆 N Onset://	Time: Recovery://	Time:
# of stools per 24-hr. period (max): Cra	nps □Y □N Fever □Y □N (temp:	_) Bloody stools □Y □N
Other symptoms:		
Meals in common:		Incubation
Meal 1: location:	food/drinks:	
Meal 2: location:	food/drinks:	
Meal 3: location:		
	food/drinks:	
First name; _∙	Last name:	Age:
First name; Address:	Last name: Phone:	Age:
First name: Address: Time:	Last name: Phone: Recovery: / / T	Age:
First name: Address:	Last name: Phone:	Age: ime:
First name: Address:	Last name: Phone:	Age: ime:
First name: Address: Time:	Last name: Phone: Recovery: //	Age: Time: Time:
First name: Address:	Last name: Phone:	Age: ime: Time: Time: Bloody stools □ Y □ N
First name: Address:	Last name: Phone: Recovery: /	Age: ime: Time: Time: Bloody stools □Y □N Incubation
First name: Address:	Last name: Phone: Recovery: /	Age: ime: Time: Time: Bloody stools □Y □N Incubation
First name Address:	Last name: Phone: Recovery: //	Age: ime: Time: Time: Bloody stools □ Y □ N Incubation

	Original Complainant's Name;
RETAIL FOOD PRODUCT O	COMPLAINT (please fill in as much information as you can)
Name of product (please be spec	cific):
Brand of product:	
Manufacturer and/or distributor	information (name and address):
Container type, size, and weight ((18 oz. plastic bottle, 1 lb. paper carton, etc.):
USDA establishment number (if	if a packaged meat product):
UPC code (12-digit bar code): _	
Product/Lot/Best if Used By Dat	ate (BIUB) code:
Durchasa location (name of	
•	
Purchase date:	
Does consumer still have the pro	oduct or other containers of the same product? :
Other information:	



Appendix 3a: Submitting a Stool Sample to MDH (English)

You can also watch 'how to submit a stool sample for testing' on youtube at <u>health.mn.qov/stool</u> or scan the qr code À





1. Please write name, date of birth, and collection date on the top part of lab slip (these are required by the laboratory for testing).



2. Write first name, last name, and date of birth on the vial.



3. Place collection container on toilet seat as shown. Deposit stool in tissue part.



4. Unscrew vial cap. Use scoop attached under cap to fill vial with stool until fluid reaches the red line. Put cap back on the vial.





5. Remove tissue part of collection device from cardboard part. Flush tissue and throw cardboard in trash.



6. Place vial into clear plastic biohazard bag along with the absorbent cloth. Seal clear plastic biohazard bag. Wash hands thoroughly with soap and water.



- 7. Place sealed clear plastic biohazard bag into the white biohazard envelope. Also place the completed lab slip in the white biohazard envelope. Seal the envelope.
- 8. Place white biohazard envelope in the box. Close the box (instructions on box). Place the box in a mailbox.

Please call 651-201-5655 if you have any questions. Thank you.



Appendix 3b: Submitting a Stool Sample to MDH (Spanish)

Instrucciones Para Enviar Una Muestra fecal (Excremento) al Departamento de Salud de Minnesota

You can also watch 'How to Submit a Stool Sample for Testing' on YouTube at health.mn.gov/stool or scan the QR code \rightarrow

También puede ver el video "How to Submit a Stool Sample for Testing" en YouTube @ health.mn.gov/stool o escanee el código QR →





1. Please write name, date of birth, and collection date on the top part of lab slip (these are required by the laboratory for testing).

Por favor, complete la porción blanca del formulario de laboratorio. Escriba su nombre, fecha de nacimineto, y fecha de recolección de la muestra (el laboratorio requiere estos datos para hacer los exámenes de las muestras fecales).



2. Write first name, last name, and date of birth on the vial.

*Escriba su nombre, apellido, y fecha de nacimiento en el frasco.



3. Place collection container on toilet seat as shown. Deposit stool in tissue part.

Coloque el recolector de muestra fecal en el inodoro/lavabo. Deposite las heces (excremento) en la parte de papel.



4. Unscrew vial cap. Use scoop attached under cap to fill vial with stool until fluid reaches the red line. Put cap back on the vial.

Desenrosque la tapa del frasco. Use la cucharita que está adherida a la tapa para traspasar el excremento al frasco. Llene el frasco hasta que el líquido llegue a la raya roja. Tape de nuevo el frasco asegurándose que la tapa está bien enroscada.

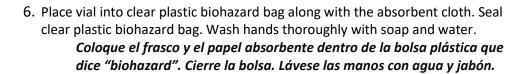




5. Remove tissue part of collection device from cardboard part. Flush tissue and throw cardboard in trash.

Remueva la parte de papel del recolector de muestra fecal y descártela en el inodoro/lavabo. Tire la parte de cartón en la basura.







- 7. Place sealed clear plastic biohazard bag into the white biohazard envelope. Also place the completed lab slip in the white biohazard envelope. Seal the envelope. Coloque la bolsa de plástico dentro del sobre blanco. También coloque el formulario de laboratorio dentro del sobre. Cierre el sobre.
- 8. Place white biohazard envelope in the box. Close the box (instructions on box). Place the box in a mailbox.

Coloque el sobre dentro de la caja. Cierre la caja. Coloque la caja en el correo (no tiene que ponerle estampillas o pagar por el envio).

Please call 651-201-5655 with questions. Thank you.

Por favor llame al 651-201-5655 si tiene preguntas. Muchas Gracias.



Appendix 4: Patron Tennessen Warning

Outbreak name:

Principal investigator:

[Month/Year]

We are investigating some reports of possible foodborne illness and are interviewing people who ate at:

For your protection, before beginning an interview, we are required to give you the following information regarding your participation in this investigation and your right to privacy.

We are collecting this information to determine what the cause of this reported illness may be. All information we collect about your health is private; the only persons who will have access to this information will be public health staff from the Minnesota Department of Health and staff from local public health agencies who work on this investigation. Under no conditions will your name be released to anyone else without your permission. You are under no obligation to participate in this investigation. There is no penalty if you choose not to participate in this investigation. However your participation may help us identify an outbreak of foodborne illness, identify its cause, and prevent further illness.



Appendix 5: Patron Interview Form

To obtain this document, please contact health.foodill@state.mn.us or 651-201-5655.

-	//	. Interv	/iewer:			_	□Tennessen
		An	ON IN oytowi July 20				
Name:					Age	Sex: F M	
Street:		Ci	ity:			County:	
State: Zip	code:	Phone (H)			(w)_		
Race:	If Asia	an or African, Specify	/:		Ethnici	ty: Hispanio	or Non-Hispanic
Illness Onset: _		Time:		Recovery:	/_	J	Time:
Vomiting □\	/ 🗆 N Onset: _	//	Time	e:	Recovery: _	/	/ Time:
							/Time:
		period:					
		Cramps 🗆 Y					
	¹	1		Onse			
Other Sympton							Time:
		Visited Provider:					
	!	le: DY DN					// alized: □Y □N
Are you willing t	to submit a stoo	I sample for testin	σ?				□v □N
Meal Date: _		ol sample for testin Meal Time: Meal Time: me aet multiple		dates/time	εn		OY ON
Meal Date: _		Meal Time: Meal Time: me get multiple	meal o	dates/time	s!)		
Meal Date: _		Meal Time: Meal Time: me get multiple Y N Y N	meal o	dates/time	s!)		Y N U
Meal Date: _		Meal Time: Meal Time: me get multiple Y N Y N Y N	meal o	dates/time	s!)		Y N U Y N U Y N U
Meal Date: _		Meal Time: Meal Time: me get multiple Y N Y N Y N Y N	meal o	dates/time			Y N U
Meal Date: _		Meal Time: Meal Time: me get multiple Y N Y N Y N Y N	meal o				Y N U Y N U Y N U
Meal Date: _		Meal Time: Meal Time: Meal Time: Y N Y N Y N Y N Y N Y N Y N Y N Y N Y N	meal (OTHER FO	DD:		Y N U Y N U Y N U Y N U
Meal Date: _		Meal Time: Meal Time: Meal Time: Y N	0 U U U U U U U U U U U U U U U U U U U	OTHER FOO	DD:		Y N U Y N U Y N U Y N U Y N U
Meal Date: _		Meal Time: Meal Time: me get multiple Y N Y N Y N Y N Y N Y N Y N Y N Y N Y	meal () U U U U U U U U U U	OTHER FOO	DD:		Y N U Y N U Y N U Y N U
Meal Date: _		Meal Time: Meal Time: Meal Time: Y N	U U U U U U U U U U U U U U U U U U U	OTHER FOO	DD:		Y N U Y N U Y N U Y N U Y N U Y N U
Meal Date: _		Meal Time: Meal Time: Meal Time: Y N	meal (OTHER FOO BEVERAGE Water Pop (Type: Wine Beer	DD;		Y N U Y N U Y N U Y N U Y N U Y N U Y N U Y N U Y N U Y N U Y N U
Meal Date: _		Meal Time: Meal Time: Meal Time: Y N	meal (OTHER FOO BEVERAGE Water Pop (Type: Wine	DD:		Y N U Y N U Y N U Y N U Y N U Y N U Y N U Y N U Y N U Y N U

lame and relationship		Onset date//
		//
Vere there other people in your party at the re	estaurant? If so, are you willing to p	provide contact information for the
lame	Phone number	



Appendix 6: Guidance for Writing Foodborne and Waterborne Outbreak Reports

Title

- Pathogen
- Establishment Name or Event
- County
- Month/Year

Background

- Date and source of initial complaint (e.g., hotline, restaurant) or date the investigating agency was notified of the outbreak
- Place of exposure (e.g., event, restaurant) and date
- Reported illness onset date
- Date investigation initiated
- Agencies notified

Methods

- Environmental health measures and dates implemented, including measures such as:
 - Visiting the facility and conducting an environmental assessment
 - Evaluation of food preparation and handling procedures
 - Gathering specific information if the incident was an event
 - Checking illness logs
 - Asking about patron complaints
- Interviews of food workers, and agency or agencies that conducted the interviews
- Acquisition of contact list of patrons, such as credit card receipts from restaurant, reservation lists, or attendee list from host
- Patron interviews to obtain information on food/beverage consumption and illness history, and agency that conducted the interviews
- Case definition (e.g., vomiting and/or diarrhea (≥3 stools in a 24-hour period)), including time definition if relevant
- Information regarding stool samples submitted to the MDH Public Health Laboratory for testing, and pathogens for which the specimens were tested (i.e., bacterial, viral, parasitic, bacterial toxins, or other testing)

 Food testing conducted, pathogens for which the specimens were tested, and agency that collected the food specimens and conducted the testing

Results

- Total number of interviews conducted
 - Number and percent that that met the case definition
 - Number of attendees that reported illness that did not meet the case definition and were excluded from analyses
- Number and percent of cases reporting each specific symptom (e.g., diarrhea, vomiting, abdominal cramps, fever, bloody stools, and/or rash (in descending order of frequency))
- Median incubation and range in hours
- Median duration and range of illness in hours
- Number of cases that sought health care, number of cases that were hospitalized, and/or number of cases that died
- Number of stool specimens that were submitted to MDH and test results
- Food consumed/event menu
 - Who prepared the food
 - How the food was served (e.g., plated, buffet, self-serve)
- Results of analytical study, and type of analysis conducted (e.g., univariate analysis, multivariate analysis)
 - Food item, event, or exposure that was significantly associated with illness
 - Proportion of case and proportion of controls that reported the exposure of interest;
 odds ratio; 95% confidence interval, and p-value
- Employee illness reported previous to, on or after the implicated meal date
 - Total number of employees and number interviewed
 - Number of ill employees
 - Onset date of illness, food preparation duties, and if they worked while ill
 - Test results for food workers if tested
- Results of environmental health assessment/inspection
 - Any violations found pertinent to the outbreak
 - Interventions put into place (e.g., if ready-to-eat foods prepared during certain time frame were discarded, and any educational measures)
- Food recalls, press releases, and/or public notices and agencies involved in those actions

Conclusions

- State if this was a foodborne or waterborne outbreak, or other route of transmission
- Etiology of the outbreak (what pathogen was confirmed or suspected to have caused the illnesses)
- Source of the outbreak or factors contributing to the outbreak, such as ill employees, crosscontamination, inappropriate food temperatures
- Implicated food vehicle or exposure if identified
- Defense of conclusion, if needed (e.g., how do the symptoms, incubation period, and duration suggest a particular pathogen?)

*** If you would like to reference an actual outbreak report, feel free to contact the MDH FWVZD Section to request one. ***



Appendix 7: Outbreak Classifications

Outbreaks are classified based on the outbreak's 1) etiologic agent and 2) transmission route.

Etiologic Agent Classifications

Laboratory-Confirmed Agent: Outbreaks in which laboratory evidence of a specific etiologic agent is obtained

Epidemiologically Defined Agent: Outbreaks in which the clinical and epidemiologic evidence defines a likely agent, but laboratory confirmation is not obtained

Outbreak of Undetermined Etiology: Outbreaks in which laboratory confirmation is not obtained and clinical and epidemiologic evidence cannot define a likely agent

Transmission Route Classifications

Confirmed Foodborne Outbreak: A confirmed foodborne disease outbreak is defined as an incident in which two or more persons experience a similar illness after ingestion of a common food or meal; and epidemiologic evaluation implicates the meal or food as the source of illness. Confirmed outbreaks may or may not be laboratory-confirmed.

Probable Foodborne Outbreaks: A probable foodborne disease outbreak is defined as an incident in which two or more persons experience a similar illness after ingestion of a common food or meal, and a specific food or meal is suspected, but person-to-person transmission or other exposures cannot be ruled out.

Confirmed and Probable Waterborne Outbreaks: These are similar to foodborne outbreaks, except that epidemiologic analysis implicates water as the source of illness. Waterborne outbreaks may be associated with drinking water or with recreational water.

Confirmed and Probable Animal Contact Outbreaks: Outbreaks are considered to be due to animal contact if two or more persons experience a similar illness after exposure to live animals or animal environments.

Environmental Outbreaks: These are outbreaks where epidemiologic analysis implicated exposure to a contaminated environment as the route of infection. Other outbreaks with environmental sources (e.g., blastomycosis, histoplasmosis) are also included in this category.

Gastroenteritis Outbreaks due to Person-to-Person Transmission: These outbreaks are defined as two or more cases of gastrointestinal illness related by time and place in which an epidemiologic evaluation suggests person-to-person transmission occurred and was the primary mode.

Outbreaks with Other or Unknown Routes of Transmission: This category also includes gastroenteritis outbreaks for which the route of transmission could not be determined.

Note: An outbreak with ice as the implicated vehicle is considered foodborne (not waterborne). An outbreak associated with raw animal products or dead animals intended for consumption is considered foodborne (not animal contact).



Appendix 8: MOU between the Minnesota Department of Health and the Minnesota Department of Agriculture Concerning the Investigation of Foodborne Illnesses

DocuSign Envelope ID: C974F28C-0356-481C-8665-AF534ED01983

Memorandum of Understanding (MOU) between the Minnesota Department of Health and the Minnesota Department of Agriculture Concerning the Investigation of Foodborne Illnesses

I. GENERAL

The purpose of this MOU is to clarify the respective responsibilities of the Minnesota Department of Agriculture ("Agriculture") and the Minnesota Department of Health ("Health") in the surveillance for and investigation of foodborne illnesses, and in furtherance of such purpose, to broaden cooperative efforts between the two agencies.

Responsible Agencies

Under Minnesota Statutes Chapter 17 and Chapters 25 through 34A, Agriculture has the authority to license, inspect, and regulate dairy, meat, food- and feed-processing facilities. Under Minnesota Statutes, sections 157.15, 157.16 and 144.99, Health has the authority to license, inspect, and regulate restaurants, bars, mobile food vehicles, and other types of food service facilities. Health is also responsible for surveillance and investigation of foodborne illnesses.

Jurisdiction

This MOU applies to investigations of foodborne illnesses conducted by Agriculture, including delegated local health units, and Health that are associated with food in commerce in Minnesota.

Effective Date

This agreement will be effective upon signature of both parties to the agreement.

Legal Authority

Minnesota Statutes Section 17.03, Subd.11.(3) and Minnesota Statutes, Section 144.05 Subd. 2 provide authority for Agriculture and Health to enter into this MOU.

Non-Binding Agreement

It is the intent of the parties to this MOU that it set forth the roles of each party in investigation of foodborne illnesses conducted by Agriculture and Health and associated with food in commerce in Minnesota. The parties do not intend this MOU to be a binding document enforceable by a court.

DocuSign Envelope ID: C974F28C-0356-481C-8665-AF534ED01983

II. RESPONSIBILITIES AND IMPLEMENTATION

Determination of Responsibility

When a food-related illness is associated with a food product or facility regulated by Agriculture, Health will be responsible for conducting the epidemiologic investigation. Health will provide relevant illness, exposure, and epidemiologic hypothesis information to Agriculture.

Agriculture will be responsible for conducting an investigation at the food-processing facility, food produced on farm, cottage food producers, food warehouse, or retail food establishment and those exempt from licensing under the authority of MDA. Agriculture will send a copy of these reports to Health. Agriculture will also coordinate any resulting actions to remove the contaminated food from distribution. When documents are required from a the food-processing facility, food produced on farm, cottage food producers, food warehouse, or retail food establishment and those exempt from licensing establishment located or headquartered outside of Minnesota, Agriculture will coordinate the obtainment of these documents directly from the firm or through the state or federal agency with regulatory jurisdiction. Agriculture will send a copy of these documents to Health as permitted bylaw.

Laboratory support for investigations will be coordinated by each agency under separate existing agreements.

Implementation

Agriculture will define areas of responsibility and inform its field representatives and delegated local health units of these responsibilities. Health will define areas of responsibility and inform its field representatives and delegated local health units. Responsibilities of other State and Federal agencies also will be identified and

Health, Agriculture, and local health units will provide or sponsor joint training sessions in the interpretation and application of principles, regulations, standards, and techniques of common concern or interest.

III. MECHANISM FOR INFORMATION EXCHANGE

Health, Agriculture, and each local health unit will maintain rosters of staff responsible for foodborne illness investigations and make such rosters available to each other.

If Agriculture becomes aware of actual or suspected cases of foodborne illness, it will collect contact information and forward it to Health through its statewide Foodborne Illness Hotline.

DocuSign Envelope ID: C974F28C-0356-481C-8665-AF534ED01983

If Health becomes aware of illnesses believed to be caused by food in commerce in Minnesota, it will immediately report such cases in person, by telephone, or by e-mail to Agriculture.

Health and Agriculture will jointly investigate and complete final reports involving illnesses that occur at, or due to, establishments regulated by Agriculture. These reports will be forwarded to Agriculture and to Health.

If, during the course of the investigation, a definitive food vehicle is known or suspected to be still be in commerce or available for consumption, Agriculture and Health will discuss the need to notify the public either jointly or independently. Consumer advisories and press releases will be drafted in accordance to agency policies and shared with each agency prior to release.

Whenever one agency learns of an FDA Class I or similar recall of food or food products distributed in Minnesota that are known to have caused human illness, it will immediately notify the other agency of such recall. Throughout the recall process, both agencies at all levels will make a maximum effort to keep the other agency informed and cooperate in every way possible to expedite the removal of hazardous food in the marketplace.

IV. MECHANISM FOR EMBARGO/SEIZURE OF FOOD SOURCES IMPLICATED IN EPIDEMIOLOGIC INVESTIGATIONS

Epidemiologic Investigation

Health will investigate foodborne disease outbreaks. Health will notify Agriculture of all ongoing investigations where a contaminated food source under the jurisdiction of Agriculture is the suspected cause of a disease outbreak. Agriculture will provide assistance in the investigation and will play the lead role in tracing contaminated foods back to their source by visiting regulated retailers, wholesalers, farm producers, cottage food producers and manufacturers to review and obtain records that document the chain of distribution for the products. Agriculture will coordinate with Health on any product tracing investigations conducted at Health-regulated establishments. Agriculture will summarize source investigations and provide those summaries to Health. Health will analyze the findings of the epidemiologic and source investigations and make a determination as to the likelihood of a causal association between the illness outbreak and a specific food exposure.

Embargo, Seizure, Recall, and Public Notification

Based on the information from Health and determination by Agriculture that a violation of law has occurred, and based on the authority in Minnesota State Statutes Sections 31.09, 31A.22, 31A.23, and 32.21, 34A.11, Agriculture will authorize condemnation, seizure, detain, or embargo proceedings of such food. Health will assist in cases involving such seizures, quarantines, destructions and embargos by taking reasonable efforts to assure the removal

DocuSign Envelope ID: C97	74F28C-0356-481C-8665-AF534ED01983
	f any remaining contaminated food from food service establishments. Where circumstances
	allow, Health and Agriculture will work cooperatively during situations when it is in the best interests of both agencies and the general public to do so.
v.	REVIEW OF AGREEMENT
	This agreement between the two departments will be reviewed biennially by both
	Agriculture and Health and make any necessary changes to this agreement.
VI.	TERMINATION OF AGREEMENT
	This agreement between the two departments will be reviewed biennially by both
	Agriculture and Health and changes made as necessary with respect to this agreement.
	For the Department of Agriculture_Food and, Feed Safety Division (FFSD)
	Signature Katherine Simon Exturbice Simon
	Title FFSD Division Director Communication Date 2/23/2021
	For the Department of Agriculture Dairy, and Meat Inspection Division (DMID) Signature Nicole Neeser
	Title DMID Division Director CC 1
	For the Department of Health
	For the Department of Health_Decusioned by: Signature_Kirk Smith しょうしょうけん
	Title Program Manager 4PAC SMILLO APACOCACO AP
	Date



Appendix 9: Statutory Authority Letter

Foodborne Illness Investigation Procedure

<<Date>>

To Whom It May Concern:

The Minnesota Department of Health (MDH) has undertaken an investigation into a potential outbreak of foodborne illness among individuals who ate at the << Restaurant>> in <<City>>, Minnesota on <<<Date>>>. Based on the past experience and expertise of MDH staff, this outbreak may represent an ongoing health threat that requires intervention. Accordingly, MDH would like to contact as soon as possible a sample of individuals who ate at this establishment. Information requested includes names and phone numbers of those who were at the restaurant. Data collected will be maintained as private, in accordance with the Minnesota Government Data Privacy Act. MDH has authority to undertake this investigation and collect private data under Minn. Stat. 144.05, subd. 1, 144.053, and Minn. Rules part 4605.7500.

For purposes of this investigation, the Commissioner of Health has authorized staff in the Infectious Disease Epidemiology, Prevention, and Control Division (IDEPC) of MDH to receive and utilize this data. In accordance with departmental practices policy, the private data collected will only be disseminated within MDH and local public health agencies on a need-to-know basis. In the event of subsequent legal actions, the private data will be protected from discovery under Minn. Stat. Section 144.658.

Thank you for your cooperation in this matter. As soon as you have this information ready, please fax it to **<<Epidemiologist>>** at 651-201-5082. If you have any further questions, please give us a call at 651-201-5414.

Sincerely,

<<Name>>

Epidemiologist Minnesota Department of Health 625 Robert St. N St. Paul, MN 55155 www.health.state.mn.us



Appendix 10a: Employee Illness Screening Form for Norovirus (English)

This form is for use during times of elevated concern for employee illness. The health department will notify the person in charge (PIC) when to discontinue using this form.

Instructions

The PIC will ask the following question of each employee before they begin each of their shifts:

- In the last 72 hours, has the employee experienced any of the symptoms listed below?
 - Employees with any of the symptoms listed below cannot return to work for at least
 72 hours after symptoms end.
 - If an employee has experienced one of the symptoms below, notify your health inspector.
- The PIC and employee should initial each entry.

Employee Name	Date	Vomiting (Y/N)	Diarrhea (Y/N)	Employee Initials	PIC Initials

Employee Name	Date	Vomiting (Y/N)	Diarrhea (Y/N)	Employee Initials	PIC Initials



Appendix 10b: Employee Illness Screening Form for Norovirus (Hmong)

To obtain this document, please see:

<u>Daim Ntawv Ntsuas Tus Neeg Ua Haujlwm Mob Norovirus (PDF)</u>
(https://www.health.state.mn.us/communities/environment/food/docs/empillnorofmhm.pdf)



Daim Ntawv Ntsuas Tus Neeg Ua Haujlwm Mob Norovirus Employee Illness Screening Form for Norovirus

Hmong

Siv daim ntawv no rau lub sijhawm txhawj xeeb txog tus neeg ua haujlwm li kev mob kev nkeeg. Chav ua haujlwm noj qab nyob zoo (health department) mam li qhia rau tus neeg uas yog tus coj (PIC) seb thaum twg thiaj li yuav tsis siv daim ntawv no lawm.

Lus Qhia

Tus PIC yuav nug cov lus nug tom ntej no rau txhua tus neeg ua haujlwm ua ntej lawv pib lawv lub sij hawm haujlwm:

- 72 xaub moos dhau los, tus neeg ua haujlwm puas tau muaj tej tsos mob li nram gab no?
 - Cov neeg ua haujlwm uas muaj cov tsos mob li hauv qab no, yuav tsis pub lawv ua haujlwm kom txog txij li 72 xaub moos tom qab lawv tsis muaj tej tsos mob no lawm.
 - Yog tias koj ib tus neeg ua haujlwm tau muaj cov tsos mob li hauv qab no, qhia rau koj tus kws tshuaj ntsuam kev noj qab nyob zoo (health inspector) paub.
- Tus PIC thiab tus neeg ua haujlwm yuav tsum initial lossis kos lawv npe rau txhua kab.

English

This form is for use during times of elevated concern for employee illness. The health department will notify the person in charge (PIC) when to discontinue using this form.

Instructions

The PIC will ask the following question of each employee before they begin each of their shifts:

- In the last 72 hours, has the employee experienced any of the symptoms listed below?
 - Employees with any of the symptoms listed below cannot return to work for at least 72 hours after symptoms end.
 - If an employee has experienced one of the symptoms below, notify your health inspector.
- The PIC and employee should initial each entry.

Tus Neeg Ua Haujlwm Npe (Employee Name)	Hnub tim (Date)	Ntuav (Vomiting) (Y/N)	Raws Plab (Diarrhea) (Y/N)	Tus neeg ua haujiwm kos thawj tus tsiaj ntawv ntawd nws lub npe (Employee Initials)	Cov tsiaj ntawv ntawm tus neeg uas yog tus PIC npe (PIC Initials)

DAIM FOOS NTSUAS TUS NEEG UA HAUJLWM MOB NOROVIRUS | EMPLOYEE ILLNESS SCREENING FORM FOR NOROVIRUS

Tus Neeg Ua Haujiwm Npe (Employee Name)	Hnub tim (Date)	Ntuav (Vomiting) (Y/N)	Raws Plab (Diarrhea) (Y/N)	Tus neeg ua haujlwm kos thawj tus tsiaj ntawv ntawd nws lub npe (Employee Initials)	Cov tsiaj ntawv ntawm tus neeg uas yog tus PIC npe (PIC Initials)

Minnesota Department of Health Food, Pools, and Lodging Services PO Box 64975 St. Paul, MN 55164-0975 651-201-4500 health.foodlodging@state.mn.us

www.health.state.mn.us

LUB 1 HLIS XYOO 2019

Xav tau cov ntaub ntawv no ua lwm hom, hu rau: 651-201-4500 or 651-201-6000. JANUARY 2019

To obtain this information in a different format, call:

651-201-4500 or 651-201-6000.



Appendix 10c: Employee Illness Screening Form for Norovirus (Spanish)

To obtain this document, please see:

Formulario de Detección de Enfermedades de los Empleados - Norovirus (PDF) (https://www.health.state.mn.us/communities/environment/food/docs/empillnorofmsp.pdf)



Formulario de Detección de Enfermedades de los **Empleados - Norovirus**

Employee Illness Screening Form for Norovirus Spanish

Este formulario debe usarse cuando se tiene una preocupación muy grande con respecto a la enfermedad del empleado. El departamento de salud le notificará a la persona a cargo (PIC) cuándo debe dejar de usar este formulario.

Instrucciones

La PIC le hará la siguiente pregunta a cada uno de los empleados antes de que empiecen sus respectivas guardias:

- ¿Durante las últimas 72 horas, el empleado ha experimentado alguno de los síntomas que aparecen a continuación?
 - Los empleados que tengan alguno de los síntomas que se enumeran a continuación no podrán regresar al trabajo antes de, cuando menos, 72 horas después de haber desaparecido los síntomas.
 - Si un empleado ha tenido alguno de los síntomas siguientes, notifíquelo a su inspector de salud.
- La PIC y el empleado deben confirmar cada anotación con sus iniciales.

English

This form is for use during times of elevated concern for employee illness. The health department will notify the person in charge (PIC) when to discontinue using this form.

Instructions

The PIC will ask the following question of each employee before they begin each of

- In the last 72 hours, has the employee experienced any of the symptoms listed
 - · Employees with any of the symptoms listed below cannot return to work for at least 72 hours after symptoms
 - If an employee has experienced one of the symptoms below, notify your health inspector.
- The PIC and employee should initial each entry.

Nombre del empleado (Employee Name)	Fecha (Date)	Vómitos (Sí o No) (Vomiting (Y/N))	Diarrea (Sí o No) (Diarrhea (Y/N))	Iniciales del Empleado (Employee Initials)	Iniciales de la Persona a Cargo (PIC) (PIC Initials)

FORMULARIO DE DETECCIÓN DE ENFERMEDADES DE LOS EMPLEADOS -NOROVIRUS | EMPLOYEE ILLNESS SCREENING FORM FOR NOROVIRUS

Nombre del empleado (Employee Name)	Fecha (Date)	Vómitos (Sí o No) (Vomiting (Y/N))	Diarrea (Sí o No) (Diarrhea (Y/N))	Iniciales del Empleado (Employee Initials)	Iniciales de la Persona a Cargo (PIC) (PIC Initials)

Minnesota Department of Health Food, Pools, and Lodging Services PO Box 64975 St. Paul, MN 55164-0975 651-201-4500 health.foodlodging@state.mn.us www.health.state.mn.us

ENERO DE 2019

Para obtener esta información en otro formato, llame al 651-201-4500 or 651-201-6000. JANUARY 2019

To obtain this information in a different format, call: 651-201-4500 or 651-201-6000.



Appendix 10d: Employee Illness Screening Form for Norovirus (Somali)

To obtain this document, please see:

<u>Foomka Baaritaanka Caafimaadka Shaqaalaha ee Norovirus (PDF)</u>
(https://www.health.state.mn.us/communities/environment/food/docs/empillnorofmso.pdf)



Foomka Baaritaanka Caafimaadka Shaqaalaha ee Norovirus

Employee Illness Screening Form for Norovirus

Somali

Foomkaan waxaa la adeegsadaa inta lagu jiro marka ay barato walaaca xanuunka shaqaalaha. Waaxda caafimaadka ayaa u sheegi doonta qofka masuuliyada leh (PIC) marka la joojinaayo adeegsiga foomkaan.

Tilmaamaha

PIC ayaa su'aasha soo socota waydiin doona shaqaale kasta kahor intuusan bilaabin tookadiisa shaqada:

- 72 saacadood ee lasoo dhaafay, shaqaaluhu ma qabay wax kamid ah astaamaha hoos ku qoran?
 - Shaqaalaha qaba wax kamid ah astaamaha hoos ku qoran kuma laaban karaan shaqada ugu yaraan 72 saacadood kadib marka xanuunku ka ba'o.
 - Haddii shaqaale qabo wax kamid ah astaamaha hoose, u sheeg kormeerahaaga caafimaadka.
- PIC iyo shaqaaluhu waa inay saxiixaan qayb kasta.

English

This form is for use during times of elevated concern for employee illness. The health department will notify the person in charge (PIC) when to discontinue using this form.

Instructions

The PIC will ask the following question of each employee before they begin each of their shifts:

- In the last 72 hours, has the employee experienced any of the symptoms listed below?
 - Employees with any of the symptoms listed below cannot return to work for at least 72 hours after symptoms end.
 - If an employee has experienced one of the symptoms below, notify your health inspector.
- The PIC and employee should initial each entry.

Magaca Shaqaalaha (Employee Name)	Taariikhda (Date)	Matag (haa/maya) (Vomiting (Y/N))	Shuban (haa/maya) (Diarrhea (Y/N))	Saxiixyada Shaqaalaha (Employee Initials)	Saxiixa PIC (PIC Initials)

FOOMKA BAARITAANKA CAAFIMAADKA SHAQAALAHA EE NOROVIRUS | EMPLOYEE ILLNESS SCREENING FORM FOR NOROVIRUS

Magaca Shaqaalaha (Employee Name)	Taariikhda (Date)	Matag (haa/maya) (Vomiting (Y/N))	Shuban (haa/maya) (Diarrhea (Y/N))	Saxiixyada Shaqaalaha (Employee Initials)	Saxiixa PIC (PIC Initials)

Minnesota Department of Health Food, Pools, and Lodging Services PO Box 64975 St. Paul, MN 55164-0975 651-201-4500 health.foodlodging@state.mn.us

www.health.state.mn.us

JANAAYO 2019

Si and xogtan ugu hesho qaab kale, wac: 651-201-4500 or 651-201-6000. JANUARY 2019

To obtain this information in a different format, call: 651-201-4500 or 651-201-6000.



Appendix 10e: Employee Illness Screening Form for *Salmonella* (English)

This form is for use during times of elevated concern for employee illness. The health department will notify the person in charge (PIC) when to discontinue using this form.

Instructions

The PIC will ask the following question of each employee before they begin each of their shifts:

- In the last 72 hours, has the employee experienced any of the symptoms listed below?
 - Employees with any of the symptoms listed below cannot return to work for at least
 72 hours after symptoms end.
 - If an employee has experienced one of the symptoms below, notify your health inspector.
- The PIC and employee should initial each entry.

Employee Name	Date	Vomiting (Y/N)	Diarrhea (Y/N)	Fever (Y/N)	Cramping (Y/N)	Employee Initials	PIC Initials

Employee Name	Date	Vomiting (Y/N)	Diarrhea (Y/N)	Fever (Y/N)	Cramping (Y/N)	Employee Initials	PIC Initials



Appendix 10f: Employee Illness Screening Form for Salmonella (Hmong)

To obtain this document, please see:

<u>Daim Ntawv Ntsuas Tus Neeg Ua Haujlwm Mob Salmonella (PDF)</u> (https://www.health.state.mn.us/communities/environment/food/docs/empillsalmfmhm.pdf)



Daim Ntawv Ntsuas Tus Neeg Ua Haujlwm Mob Salmonella Employee Illness Screening Form for Salmonella Hmong | English

Siv daim ntawv no rau lub sijhawm txhawj xeeb txog tus neeg ua haujlwm li kev mob kev nkeeg. Chav ua haujlwm noj qab nyob zoo (health department) mam li qhia rau tus neeg uas yog tus coj (PIC) seb thaum twg thiaj li tsis siv daim ntawv no lawm.

Lus Qhia

Tus PIC yuav nug cov lus nug tom ntej no rau txhua tus neeg ua haujlwm ua ntej lawv pib lawv sij haujlwm:

- 2 lub lim tiam dhau los, tus neeg ua haujlwm puas tau muaj tej tsos mob li nram qab no?
 - Yog tias ib tus neeg ua haujlwm twg tau muaj tej tsos mob li hauv qab no, yuav tsis pub lawv ua haujlwm thiab yuav tsum muab lawv xa mus tsev.
 - Tus PIC yauv tsum qhia rau chav ua haujlwm noj qab nyob zoo (health department) txog seb thaum twg mam li rov pub cov neeg no rov qab ua haujlwm.

Tus PIC thiab tus neeg ua haujlwm yuav tsum initial lossis kos lawv npe rau txhua kab.

This form is for use during times of elevated concern for employee illness. The health department will notify the person in charge (PIC) when to discontinue using this form.

Instructions

The PIC will ask the following question of each employee before they begin each of their shifts:

In the last 2 weeks, has the employee experienced any of the symptoms listed below?

- If an employee has any of the symptoms listed below, they cannot work and should be sent home immediately.
- The PIC must contact the health department for further instructions before employees with any of the symptoms listed below can return to work.

The PIC and employee should initial each entry.

Tus Neeg Ua Haujlwm Npe (Employee Name)	Hnub tim (Date)	Ntuav (Y/N) (Vomiting (Y/N))	Raws Plab (Y/N) (Diarrhea (Y/N))	Ua Npaws (Y/N) (Fever (Y/N))	Mob Plab Tej Zag Tej Zag (Y/N (Cramping (Y/N))	Tus neeg ua haujiwm kos thawj tus tsiaj ntawv ntawd nws lub npe (Employee Initials)	Cov tsiaj ntawv ntawm tus neeg uas yog tus PIC npe (PIC Initials)

DAIM FOOS NTSUAS TUS NEEG UA HAUJLWM MOB SALMONELLA | EMPLOYEE ILLNESS SCREENING FORM FOR SALMONELLA

Tus Neeg Ua Haujiwm Npe (Employee Name)	Hnub tim (Date)	Ntuav (Y/N) (Vomiting (Y/N))	Raws Plab (Y/N) (Diarrhea (Y/N))	Ua Npaws (Y/N) (Fever (Y/N))	Mob Plab Tej Zag Tej Zag (Y/N (Cramping (Y/N))	Tus neeg ua haujlwm kos thawj tus tsiaj ntawv ntawd nws lub npe (Employee Initials)	Cov tsiaj ntawv ntawm tus neeg uas yog tus PIC npe (PIC Initials)

Minnesota Department of Health Food, Pools, and Lodging Services PO Box 64975 St. Paul, MN 55164-0975 651-201-4500 health.foodlodging@state.mn.us www.health.state.mn.us

LUB 1 HLIS XYOO 2019

Xav tau cov ntaub ntawv no ua lwm hom, hu rau: 651-201-4500 or 651-201-6000. JANUARY 2019

To obtain this information in a different format, call: 651-201-4500 or 651-201-6000.



Appendix 10g: Employee Illness Screening Form for Salmonella (Spanish)

To obtain this document, please see:

<u>Formulario de Detección de Enfermedades de los (PDF)</u> (https://www.health.state.mn.us/communities/environment/food/docs/empillsalmfmsp.pdf)



Formulario de Detección de Enfermedades de los Empleados - Salmonella

Employee Illness Screening Form for Salmonella

Spanish

Este formulario debe usarse cuando se tiene una preocupación muy grande con respecto a la enfermedad del empleado. El departamento de salud le notificará a la persona a cargo (PIC) cuándo debe dejar de usar este formulario.

Instrucciones

La PIC le hará la siguiente pregunta a cada uno de los empleados antes de que empiecen sus respectivas guardias:

- ¿Durante las últimas dos semanas el empleado ha experimentado alguno de los síntomas que aparecen a continuación?
 - Si un empleado ha tenido alguno de los síntomas que se enumeran a continuación, no puede seguir trabajando y se le debe enviar a casa de inmediato.
 - La PIC debe contactar al departamento de salud para que le den instrucciones adicionales antes que los empleados que han tenido cualquiera de los síntomas puedan volver al trabajo.
- La PIC y el empleado deben confirmar cada anotación con sus iniciales.

English

This form is for use during times of elevated concern for employee illness. The health department will notify the person in charge (PIC) when to discontinue using this form.

Instructions

The PIC will ask the following question of each employee before they begin each of their shifts:

- In the last 2 weeks, has the employee experienced any of the symptoms listed below?
 - If an employee has any of the symptoms listed below, they cannot work and should be sent home immediately.
 - The PIC must contact the health department for further instructions before employees with any of the symptoms listed below can return to work
- The PIC and employee should initial each entry

Nombre del empleado (Employee Name)	Fecha (Date)	Vómitos (Sí o No) (Vomiting (Y/N))	Diarrea (Sí o No) (Diarrhea (Y/N))	Fiebre (Sí o No) (Fever (Y/N))	Retortijones (Sí o No) (Cramping (Y/N))	Iniciales del Empleado (Employee Initials)	Iniciales de la Persona a Cargo (PIC) (PIC Initials)

FORMULARIO DE DETECCIÓN DE ENFERMEDADES DE LOS EMPLEADOS - SALMONELLA | EMPLOYEE ILLNESS SCREENING FORM FOR SALMONELLA

Nombre del empleado (Employee Name)	Fecha (Date)	Vómitos (Sí o No) (Vomiting (Y/N))	Diarrea (Sí o No) (Diarrhea (Y/N))	Fiebre (Sí o No) (Fever (Y/N))	Retortijones (Sí o No) (Cramping (Y/N))	Iniciales del Empleado (Employee Initials)	Iniciales de la Persona a Cargo (PIC) (PIC Initials)

Minnesota Department of Health Food, Pools, and Lodging Services PO Box 64975 St. Paul, MN 55164-0975 651-201-4500 health.foodlodging@state.mn.us www.health.state.mn.us

ENERO DE 2019

Para obtener esta información en otro formato, llame al 651-201-4500 or 651-201-6000. JANUARY 2019

To obtain this information in a different format, call: 651-201-4500 or 651-201-6000.



Appendix 10h: Employee Illness Screening Form for Salmonella (Somali)

To obtain this document, please see:

<u>Foomka Baaritaanka Caafimaadka Shaqaalaha ee Salmonella (PDF)</u> (https://www.health.state.mn.us/communities/environment/food/docs/empillsalmfmso.pdf)



Foomka Baaritaanka Caafimaadka Shaqaalaha ee Salmonella

Employee Illness Screening Form for Salmonella Somali | English

Foomkaan waxaa la adeegsadaa inta lagu jiro marka ay badato walaaca xanuunka shaqaalaha. Waaxda caafimaadka ayaa u sheegi doonta qofka masuuliyada leh (PIC) marka la joojinaayo adeegsiga foomkaan.

Tilmaamaha

PIC ayaa su'aasha soo socota waydiin doonta shaqaale kasta kahor intuusan bilaabin tookadiisa shaqada:

- 2 asbuuc ee lasoo dhaafay, shaqaaluhu ma qabay wax kamid ah astaamaha hoos ku qoran?
 - Haddii shaqaale qabo wax kamid ah astaamaha hoos ku qoran, ma shaqayn karo waana in guriga loo diraa isla markaaba.
 - PIC waa qasab inuu la xariiro waaxda caafimaadka si tilmaamo dheeraad ah loo siiyo kahor intaan shaqaalaha qaba wax kamid ah astaamaha hoos ku qoran ku laaban shaqada.
- PIC iyo shaqaaluhu waa inay saxiixaan qayb kasta.

This form is for use during times of elevated concern for employee illness. The health department will notify the person in charge (PIC) when to discontinue using this form.

Instructions

The PIC will ask the following question of each employee before they begin each of their shifts:

- In the last 2 weeks, has the employee experienced any of the symptoms listed below?
 - If an employee has any of the symptoms listed below, they cannot work and should be sent home immediately.
 - The PIC must contact the health department for further instructions before employees with any of the symptoms listed below can return to work.
- The PIC and employee should initial each entry.

Magaca Shaqaalaha (Employee Name)	Taariikhda (Date)	Matag (haa/maya) (Vomiting (Y/N))	Shuban (haa/maya) (Diarrhea (Y/N))	Qandho (haa/maya) (Fever (Y/N))	Nabar caloosha ka haya (haa/maya) (Cramping (Y/N))	Erayada hore ee magaca shaqaalaha (Employee Initials)	Erayada hore ee magaca PIC (PIC Initials)

FOOMKA BAARITAANKA CAAFIMAADKA SHAQAALAHA EE *SALMONELLA* | EMPLOYEE ILLNESS SCREENING FORM FOR SALMONELLA

Magaca Shaqaalaha (Employee Name)	Taariikhda (Date)	Matag (haa/maya) (Vomiting (Y/N))	Shuban (haa/maya) (Diarrhea (Y/N))	Qandho (haa/maya) (Fever (Y/N))	Nabar caloosha ka haya (haa/maya) (Cramping (Y/N))	Erayada hore ee magaca shaqaalaha (Employee Initials)	Erayada hore ee magaca PIC (PIC Initials)

Minnesota Department of Health Food, Pools, and Lodging Services PO Box 64975 St. Paul, MN 55164-0975 651-201-4500 health.foodlodging@state.mn.us www.health.state.mn.us

JANAAYO 2019

Si aad xogtan ugu hesho qaab kale, wac: 651-201-4500 or 651-201-6000.

JANUARY 2019

To obtain this information in a different format, call: 651-201-4500 or 651-201-6000.



Appendix 11a: Employee Interview Norovirus (English)

To obtain this document, please contact health.foodill@state.mn.us or 651-201-5655.

	ita ient <i>of</i> H	ealth	Interviewer:	
		FACILITY NAMI FACILITY LOCATION Employee Interview		
investigation that may b	e associate and stop tra	d with the facility where you wor	.TH] are working on a foodborne in The purpose of the investigation estions about your work duties in	is to learn the
health officials involved	in this out	reak investigation will have acces	t results) is considered private da to the private data. Do we have y nere you work? YES No	our permission
outbreak happened and because we won't know Will you answer some b	d prevent fu v if you coul orief questic	rther transmission. If you don't a d spread illness to others. Ins? YES NO (exclusions		ed from work
		o provide a stool specimen. Stoo e of charge. You will be given resu	will be tested for bacterial and v s when they are available.	viral pathogens a
Name (last, first):			Age: Male	Female Other
			or Phone Interview (verb	
-			City:	
7ip:			Phone:	
Zip:			Phone:	
Zip: Job Title/Description: _			Phone:	
Have you had any	of the follo	wing symptoms since December 2		
Have you had any Nausea	of the follow	wing symptoms since December 2	?	
Have you had any Nausea Vomiting	of the follow	wing symptoms since December 2		
Have you had any Nausea Vomiting Cramps	of the follow	ving symptoms since December 2 Onset date/time://_	? Recovery:/_	
Have you had any Nausea Vomiting Cramps Diarrhea	of the follow	onset date/time://_	? Recovery:/_	J
Have you had any Nausea Vomiting Cramps Diarrhea # stools/24 hrs	of the follow	onset date/time://_	? Recovery:/_	J
Have you had any Nausea Vomiting Cramps Diarrhea # stools/24 hrs Bloody stools	of the follow	Onset date/time:// Onset date/time:// Duration of diarrhea: d	? Recovery:/_	J
Have you had any Nausea Vomiting Cramps Diarrhea # stools/24 hrs Bloody stools Fever	of the follow	onset date/time://_	? Recovery:/_	J
Have you had any Nausea Vomiting Cramps Diarrhea # stools/24 hrs Bloody stools	of the follow	Onset date/time:// Onset date/time:// Duration of diarrhea: d	? Recovery:/ Recovery:/_ ys/hours (if unsure of dates/times,	J
Have you had any Nausea Vomiting Cramps Diarrhea # stools/24 hrs Bloody stools Fever First symptom:	of the follow	Onset date/time:// Onset date/time:// Duration of diarrhea: d Temperature: ° F	? Recovery:/ Recovery:/_ ys/hours (if unsure of dates/times,	J
Have you had any Nausea Vomiting Cramps Diarrhea # stools/24 hrs Bloody stools Fever First symptoms: Other symptoms:	of the follow	Onset date/time:/ Onset date/time:/ date/time: date/time: of Temperature: of Temperature: of the conset date/time://	? Recovery:/ Recovery:/ ys/hours (if unsure of dates/times,	
Have you had any Nausea Vomiting Cramps Diarrhea # stools/24 hrs Bloody stools Fever First symptom: Other symptoms: When did you feel of	of the follow	Onset date/time:// Onset date/time:// Duration of diarrhea: d Temperature: ° F	? Recovery:/ Recovery:/ ys/hours (if unsure of dates/times,	
Have you had any Nausea Vomiting Cramps Diarrhea # stools/24 hrs Bloody stools Fever First symptom: Other symptoms: When did you feel out.	of the follow	Onset date/time:// Onset date/time:// Onset date/time:// Duration of diarrhea: d Temperature: ° F Onset date/time://	? Recovery:/ Recovery:/ ys/hours (if unsure of dates/times,	
Have you had any Nausea Vomiting Cramps Diarrhea # stools/24 hrs Bloody stools Fever First symptoms: When did you feel of the symptom of the sym	of the follow	Onset date/time:// Onset date/time:// Onset date/time:// Duration of diarrhea: of Temperature: ° F Onset date/time:// cecovered?// ool sample for testing? ?	? Recovery:/	
Have you had any Nausea Vomiting Cramps Diarrhea # stools/24 hrs Bloody stools Fever First symptom: Other symptoms: When did you feel of the symptom of the symp	of the follow OY ON OY ON	Onset date/time:// Onset date/time:// Onset date/time:// Duration of diarrhea: of Temperature: ° F Onset date/time:// cecovered?// ool sample for testing? ?	Recovery:/ Recovery:/_ rs/hours (if unsure of dates/times, or □ still feeling	sick

Do you work at any other food service facilities?		YEES						
Have any members of your household been ill with diarrhea and/or vomiting since December 24?	Do you	work at any	other food servi	ice facilities?	□ YES □ N	0		
Vomiting (onset:/) Y N Cramps Y N Fever Y N Blood in stool Y N Diarrhea (onset:/) Y N (# stools/24 hrs:) • Do you remember any vomiting incidents at the facility? YES NO Describe (who, where, when): If yes, did you help clean up the incident? YES NO NO Describe (who, when): If yes, did you knelp clean up the incident? YES NO NO Describe (who, when): NO Describe (who, when): NO Describe (who, when): NO Describe (who, when): NO NO NO NO NO NO	If ye	s, where?			How	often?		
Diarrhea (onset: /)	• Have a	ny members	of your househo	old been ill with	n diarrhea and/o	r vomiting since	December 24	?
Do you remember any vomiting incidents at the facility?	Von	niting (onset:	/) 🗆	IY □N Cra	mps □Y □N	Fever □Y □N	Blood in	stool □Y □N
Describe (who, where, when): If yes, did you help clean up the incident?	Dia	rrhea (onset:	/) □]Y □N (# stoo	ls/24 hrs:)			
If yes, did you help clean up the incident?	Do you	remember a	any vomiting inci	dents at the fa	cility? 🗆 YES	□ №		
Have any of your co-workers been ill with vomiting and/or diarrhea?	Des	cribe (who, v	vhere, when):					
Describe (who, when): wring January 6 January 10: Which of these dates did you work?	If ye	s, did you he	elp clean up the i	ncident?	□ YES □ NO)		
Which of these dates did you work? Which of these dates did you work? SUNDAY MONDAY TUESDAY WEDNESDAY THURSDAY FRIDAY SATURDAY BY DO DESCRIBE: Did you make or serve any drinks, including adding garnish or ice? TES DO Describe: Did you prepare any ready-to-eat foods, like salads, breads, or chips (including garnishing plates and packaging togo food)? TES DO Describe: What were your other job duties? Describe: Fyou are ill with vomiting or diarrhea, it is important that you not return to work in food service for at leas:	Have a	ny of your co	-workers been il	ll with vomiting	g and/or diarrhea	?	ON [
Which of these dates did you work? SUNDAY MONDAY TUESDAY WEDNESDAY THURSDAY FRIDAY SATURDAY 6 7 8 9 Y N Y N Y N Y N Y N Y N Y N Y N Y N Y	Des	cribe (who, v	vhen):					
Which of these dates did you work? SUNDAY MONDAY TUESDAY WEDNESDAY THURSDAY FRIDAY SATURDAY 6 7 8 9 Y N Y N Y N Y N Y N Y N Y N Y N Y N Y								
SUNDAY MONDAY TUESDAY WEDNESDAY THURSDAY FRIDAY SATURDAY	uring <mark>Janu</mark>	ary 6 Janua	ary 10:					
Puring January 6 – January 10: Did you do any food prep? YES NO Describe: Did you prepare any ready-to-eat foods, like salads, breads, or chips (including garnishing plates and packaging togo food)? YES NO Describe: Solution Yes NO Yes Yes NO Describe: Solution Yes	Which							
Did you do any food prep? YES NO Describe: Did you prepare any ready-to-eat foods, like salads, breads, or chips (including garnishing plates and packaging togo food)? YES NO Describe: What were your other job duties? Describe: Fyou are ill with vomiting or diarrhea, it is important that you not return to work in food service for at least		SUNDAY	MONDAY	TUESDAY				
uring January 6 – January 10: Did you do any food prep? YES NO Describe: No Desc								
Puring January 6 – January 10: Did you do any food prep?	\vdash						□Y □N	□Y □N
Puring January 6 – January 10: Did you do any food prep?								
Did you do any food prep?			D1 DN		21 2N	D1 D14	N	21 2N
Did you do any food prep?		any 6 – Janus	any 10:					
Describe:	uring lanu		ur y 20.	Пио				
 Did you make or serve any drinks, including adding garnish or ice?	_		doran? □ ves					
Describe: Did you prepare any ready-to-eat foods, like salads, breads, or chips (including garnishing plates and packaging togo food)?	Did you	u do any food						
Did you prepare any ready-to-eat foods, like salads, breads, or chips (including garnishing plates and packaging to-go food)? PES NO Describe: What were your other job duties? Describe: f you are ill with vomiting or diarrhea, it is important that you not return to work in food service for at least	Did you Des	u do any food cribe:			garnish or ico?			
go food)?	Did you Des Did you	u do any food cribe: u make or sei	rve any drinks, in		g garnish or ice?	□ YES □ N	10	
What were your other job duties? Describe: f you are ill with vomiting or diarrhea, it is important that you not return to work in food service for at least	Did you Des Did you Des	u do any food cribe: u make or sei cribe:	rve any drinks, in	cluding adding				and packaging to
Describe: f you are ill with vomiting or diarrhea, it is important that you not return to work in food service for at least	Did you Des Did you Des Did you	u do any food cribe: u make or sei cribe: u prepare an	rve any drinks, in y ready-to-eat fo	cluding adding				and packaging to-
f you are ill with vomiting or diarrhea, it is important that you not return to work in food service for at leas	Did you Des Did you Des Did you go food	u do any food cribe: u make or sel cribe: u prepare and d)? U YES	rve any drinks, in y ready-to-eat fo	cluding adding				and packaging to-
f you are ill with vomiting or diarrhea, it is important that you not return to work in food service for at leas	Did you Des Did you Des Did you Des Did you go food Des	u do any food cribe: u make or sei cribe: u prepare an d)?	rve any drinks, in y ready-to-eat fo	cluding adding				and packaging to-
	Did you Des Did you Des Did you go food Des What v	u do any food cribe: u make or sei cribe: u prepare ani d)?	rve any drinks, in y ready-to-eat fo NO her job duties?	ocluding adding	s, breads, or chip			and packaging to-
72 hours after your recovery.	Did you Des Did you Des Did you go food Des What v	u do any food cribe: u make or sei cribe: u prepare ani d)?	rve any drinks, in y ready-to-eat fo NO her job duties?	ocluding adding	s, breads, or chip			and packaging to-
	Did you Des Did you Des Did you go food Des What y	u do any food cribe: u make or sei cribe: u prepare ani d)?	y ready-to-eat fo	ocluding adding	s, breads, or chip	s (including gar	nishing plates	
	Did you Des Did you Des Did you go food Des What y	u do any food cribe: u make or sei cribe: u prepare ani d)?	y ready-to-eat fo	ocluding adding ods, like salad	s, breads, or chip	os (including gar	nishing plates	
	Did you Des Did you Des Did you go food Des What y	u do any food cribe: u make or sei cribe: u prepare ani d)?	y ready-to-eat fo	ocluding adding ods, like salad	s, breads, or chip	os (including gar	nishing plates	
	Did you Des Did you Des Did you go food Des What y	u do any food cribe: u make or sei cribe: u prepare ani d)?	y ready-to-eat fo	ocluding adding ods, like salad	s, breads, or chip	os (including gar	nishing plates	



Appendix 11b: Employee Interview Norovirus (Spanish)

To obtain this document, please contact health.foodill@state.mn.us or 651-201-5655.

MDH Minnesota Department <i>of</i> Health	Date of Interview:/ Interviewer:/
FACILITY	TY NAME LOCATION terview Form
The Minnesota Department of Health (MDH) and [LOCAL PU investigation that may be associated with the facility where source of the outbreak and stop transmission. We want to a any recent illness you have had.	
restaurante donde usted trabaja. El propósito de esta inv	do unas quejas de enfermedades que están asociadas con el restigación es entender la causa de las enfermedades y parar su trabajo y acerca de enfermedades que podría haber tenido
PRIVACY: Any information you give to us about yourself (inc health officials involved in this outbreak investigation will ha to also share this information with management staff at the	ave access to the private data. Do we have your permission
Responder a la entrevista es totalmente voluntario y todo únicas personas que podrían tener acceso a esta informa ¿Podemos compartir esta información con su jefe?	
	don't answer questions, you will be excluded from work
because we won't know if you could spread illness to others	s. Idusions apply – contact epi) rlo. Sin embargo, sus respuestas son importantes para s. Si no responde a las preguntas, usted será excluido del
because we won't know if you could spread illness to others Will you answer some brief questions? YES NO (ex Si hay preguntas que no desea contestar, puede no hacer descubrir la causa del brote y prevenir más enfermedades trabajo porque no podremos evaluar si usted puede trans STOOL SAMPLE: We may ask you to provide a stool specim MDH. Stool kits and testing are free of charge. You will be gi Es posible que le pidamos una muestra de heces. Las heces Minnesota por patógenos bacterianos y virales. Los kits pai	s. Idusions apply – contact epi) Ido. Sin embargo, sus respuestas son importantes para s. Si no responde a las preguntas, usted será excluido del smitir la enfermedad a otras personas. Idon. Stools will be tested for bacterial and viral pathogens a iven results when they are available. s serán analizadas en el Departamento de Salud de ra tomar las muestras de heces y los exámenes de estas
because we won't know if you could spread illness to others Will you answer some brief questions? Si hay preguntas que no desea contestar, puede no hacer descubrir la causa del brote y prevenir más enfermedade. trabajo porque no podremos evaluar si usted puede trans STOOL SAMPLE: We may ask you to provide a stool specim MDH. Stool kits and testing are free of charge. You will be gi Es posible que le pidamos una muestra de heces. Las heces Minnesota por patógenos bacterianos y virales. Los kits pai muestras son gratis. Se le darán los resultados cuando estos	s. Idusions apply – contact epi) Ido. Sin embargo, sus respuestas son importantes para Is. Si no responde a las preguntas, usted será excluido del Ismitir la enfermedad a otras personas. Iden. Stools will be tested for bacterial and viral pathogens a Iden iven results when they are available. Is serán analizadas en el Departamento de Salud de Ira tomar las muestras de heces y los exámenes de estas Is estén disponibles.
because we won't know if you could spread illness to others Will you answer some brief questions? YES NO (ex Si hay preguntas que no desea contestar, puede no hacer descubrir la causa del brote y prevenir más enfermedade. trabajo porque no podremos evaluar si usted puede trans STOOL SAMPLE: We may ask you to provide a stool specim MDH. Stool kits and testing are free of charge. You will be gi Es posible que le pidamos una muestra de heces. Las heces Minnesota por patógenos bacterianos y virales. Los kits par muestras son gratis. Se le darán los resultados cuando estos Name (last, first):	s. Idusions apply – contact epi) Ido. Sin embargo, sus respuestas son importantes para Is. Si no responde a las preguntas, usted será excluido del Ismitir la enfermedad a otras personas. Iden. Stools will be tested for bacterial and viral pathogens a Iden iven results when they are available. Is serán analizadas en el Departamento de Salud de Ira tomar las muestras de heces y los exámenes de estas Is estén disponibles.
because we won't know if you could spread illness to others Will you answer some brief questions? Si hay preguntas que no desea contestar, puede no hacer descubrir la causa del brote y prevenir más enfermedade. trabajo porque no podremos evaluar si usted puede trans STOOL SAMPLE: We may ask you to provide a stool specim MDH. Stool kits and testing are free of charge. You will be gi Es posible que le pidamos una muestra de heces. Las heces Minnesota por patógenos bacterianos y virales. Los kits pai muestras son gratis. Se le darán los resultados cuando estos Name (last, first): Nombre (apellido, nombre) Signature:	clusions apply – contact epi) rlo. Sin embargo, sus respuestas son importantes para s. Si no responde a las preguntas, usted será excluido del smitir la enfermedad a otras personas. nen. Stools will be tested for bacterial and viral pathogens a iven results when they are available. s serán analizadas en el Departamento de Salud de ra tomar las muestras de heces y los exámenes de estas s estén disponibles. Age: Male Female Other
because we won't know if you could spread illness to others Will you answer some brief questions? YES NO (ex Si hay preguntas que no desea contestar, puede no hacer descubrir la causa del brote y prevenir más enfermedade. trabajo porque no podremos evaluar si usted puede trans STOOL SAMPLE: We may ask you to provide a stool specim MDH. Stool kits and testing are free of charge. You will be gi Es posible que le pidamos una muestra de heces. Las heces Minnesota por patógenos bacterianos y virales. Los kits pai muestras son gratis. Se le darán los resultados cuando estos Name (last, first): Nombre (apellido, nombre) Signature: Firma	iclusions apply – contact epi) rlo. Sin embargo, sus respuestas son importantes para s. Si no responde a las preguntas, usted será excluido del smitir la enfermedad a otras personas. een. Stools will be tested for bacterial and viral pathogens al iven results when they are available. s serán analizadas en el Departamento de Salud de ra tomar las muestras de heces y los exámenes de estas s estén disponibles. Age: Male Female Other Edad Hombre Mujer Otro or Phone Interview (verbal consent): □ Entrevista por el teléfono (consentimiento verbal)
because we won't know if you could spread illness to others Will you answer some brief questions? YES NO (ex Si hay preguntas que no desea contestar, puede no hacer descubrir la causa del brote y prevenir más enfermedades trabajo porque no podremos evaluar si usted puede trans STOOL SAMPLE: We may ask you to provide a stool specim MDH. Stool kits and testing are free of charge. You will be gi Es posible que le pidamos una muestra de heces. Las heces Minnesota por patógenos bacterianos y virales. Los kits par muestras son gratis. Se le darán los resultados cuando estos Name (last, first): Nombre (apellido, nombre) Signature: Firma Address:	iclusions apply – contact epi) rlo. Sin embargo, sus respuestas son importantes para s. Si no responde a las preguntas, usted será excluido del smitir la enfermedad a otras personas. nen. Stools will be tested for bacterial and viral pathogens ar iven results when they are available. s serán analizadas en el Departamento de Salud de ra tomar las muestras de heces y los exámenes de estas s estén disponibles. Age: Male Female Other Edad Hombre Mujer Otro Phone Interview (verbal consent): □ Entrevista por el teléfono
because we won't know if you could spread illness to others Will you answer some brief questions? Si hay preguntas que no desea contestar, puede no hacer descubrir la causa del brote y prevenir más enfermedade trabajo porque no podremos evaluar si usted puede trans STOOL SAMPLE: We may ask you to provide a stool specim MDH. Stool kits and testing are free of charge. You will be given because the provide as stool specim muestras son gratis. Seile darán los resultados cuando estos Name (last, first): Nombre (apellido, nombre) Signature: Firma Address: Dirección	iclusions apply – contact epi) rlo. Sin embargo, sus respuestas son importantes para s. Si no responde a las preguntas, usted será excluido del smitir la enfermedad a otras personas. nen. Stools will be tested for bacterial and viral pathogens al iven results when they are available. s serán analizadas en el Departamento de Salud de ra tomar las muestras de heces y los exámenes de estas s estén disponibles. Age: Male Female Other Edad
because we won't know if you could spread illness to others Will you answer some brief questions? YES NO (ex Si hay preguntas que no desea contestar, puede no hacer descubrir la causa del brote y prevenir más enfermedade. trabajo porque no podremos evaluar si usted puede trans STOOL SAMPLE: We may ask you to provide a stool specim MDH. Stool kits and testing are free of charge. You will be gi Es posible que le pidamos una muestra de heces. Las heces Minnesota por patógenos bacterianos y virales. Los kits pa muestras son gratis. Se le darán los resultados cuando estos Name (last, first): Nombre (apellido, nombre) Signature: Firma Address: Dirección Zip:	iclusions apply – contact epi) rlo. Sin embargo, sus respuestas son importantes para s. Si no responde a las preguntas, usted será excluido del smitir la enfermedad a otras personas. nen. Stools will be tested for bacterial and viral pathogens al iven results when they are available. s serán analizadas en el Departamento de Salud de ra tomar las muestras de heces y los exámenes de estas s estén disponibles. Age: Male Female Other Edad
because we won't know if you could spread illness to others Will you answer some brief questions? YES NO (ex Si hay preguntas que no desea contestar, puede no hacer descubrir la causa del brote y prevenir más enfermedade. trabajo porque no podremos evaluar si usted puede trans	iclusions apply – contact epi) rlo. Sin embargo, sus respuestas son importantes para s. Si no responde a las preguntas, usted será excluido del smitir la enfermedad a otras personas. sen. Stools will be tested for bacterial and viral pathogens al iven results when they are available. s serán analizadas en el Departamento de Salud de ra tomar las muestras de heces y los exámenes de estas s estén disponibles. Age: Male Female Other Edad Hombre Mujer Otro or Phone Interview (verbal consent): Entrevista por el teléfono (consentimiento verbal) City: Ciudad Phone: Phone

	of the follow _, ha estado	o enfermo con los siguientes síntomas?	
Nausea Náusea	□Y□N		
Vomiting Vómito	□Y □N	Onset date/time://	Recovery:// Fecha/hora cuando se recuperó
Cramps Cólicos	□Y □N		
Diarrhea Diarrea	□Y □N	Onset date/time://	Recovery:// Fecha/hora cuando se recuperó
# stools/24 hrs ¿Cuántas veces en 24 horas?		Duration of diarrhea: days/hou Duración de diarrea horas/días (si no es	
Bloody stools ¿Notó sangre en las heces?	□Y□N		
Fever Calentura/fiebre	□Y□N	Temperature: ° F Temperatura	
First symptom: Primer síntoma		Onset date/time://	
¿Estaría dispuesto(Did you visit a health ca	(a) a dar un ire provider salud médi	ool sample for testing?	Hospitalized overnight? YES NO ¿Fue hospitalizado (paso la noche en el hospital)?
yes, when?/			
yes, when?/ Cuándo?	ċ	Dónde?	
	ē.	Dónde?	Submit a stool sample?
Cuándo?	e having dia	rrhea and/or vomiting? □ YES □	heces?

¿Trabaja en otros n	other food servi estaurantes o ser			0		
If yes, where?_			How	often?		
¿Dónde?			¿Cuál e	es su horario?		
Have any members					? □	YES NO
	: /) □ omenzó a vomita		mps □Y □N icos		l Blood in st re ¿Notó sangi	tool □Y □N re en las heces?
	/) 🗆 comenzó la diari					
Do you remember a				□NO		
Describe (who, v						
	dónde, cuándo)					
	elp clean up the i	ncident?	□YES □NO)		
If yes, did you he	elp clean up the i	ncident?	□ YES □ NO)		
If yes, did you he	elp clean up the ii rlo?				□NO	
lf yes, did you he ¿Ayudó a limpia	elp clean up the in rlo?	l with vomitin	g and/or diarrhe	a? □YES □		
If yes, did you he ¿Ayudó a limpia Have any of your co ¿Usted sabe si algu Describe (who, v	elp clean up the in rlo? o-workers been il no de sus compai when):	l with vomitin	g and/or diarrhe	a? □YES □		
If yes, did you he ¿Ayudó a limpia Have any of your co ¿Usted sabe si algu	elp clean up the in rlo? o-workers been il no de sus compai when):	l with vomitin	g and/or diarrhe	a? □YES □		
If yes, did you he ¿Ayudó a limpia Have any of your co ¿Usted sabe si algu Describe (who, v Describa (quién,	elp clean up the in rlo? o-workers been il no de sus compai when): cuándo)	l with vomitin	g and/or diarrhe	a? □YES □		
If yes, did you he ¿Ayudó a limpia Have any of your co ¿Usted sabe si algu Describe (who, v Describa (quién,	elp clean up the in rlo? o-workers been il no de sus compan when): cuándo)	l with vomitin ñeros de trabo	g and/or diarrhe	a? □YES □		
If yes, did you he ¿Ayudó a limpia Have any of your co ¿Usted sabe si algu Describe (who, v Describa (quién,	elp clean up the in rlo? o-workers been il no de sus compan when): cuándo)	l with vomitin ñeros de traba	g and/or diarrhe	a? □YES □		
If yes, did you he ¿Ayudó a limpia Have any of your co ¿Usted sabe si algu Describe (who, v Describa (quién, ring to Which of these dat ¿Del al	elp clean up the in rlo? o-workers been il no de sus compan when): cuándo)	I with vomitin ñeros de traba chas trabajó? TUESDAY	g and/or diarrhe ajo ha estado enf WEDNESDAY	a? □YES □		SATURDAY
If yes, did you he ¿Ayudó a limpia Have any of your co ¿Usted sabe si algu Describe (who, v Describa (quién, ring to Which of these dat ¿Del al	elp clean up the in rlo? workers been il no de sus company when): 	l with vomitin ñeros de trabo chas trabajó?	g and/or diarrhe ajo ha estado enf	a? □ YES □ Cermo con diarre	a o vámito?	SATURDAY Sábado
If yes, did you he ¿Ayudó a limpia Have any of your cc ¿Usted sabe si algu Describe (who, v Describa (quién, ring to Which of these dat ¿Del al SUNDAY Domingo	elp clean up the in rlo? workers been il no de sus compain when):	l with vomitin ñeros de traba chas trabajó? TUESDAY Martes	g and/or diarrhe ajo ha estado enf WEDNESDAY Miércoles	a? □ YES □ fermo con diarre THURSDAY Jueves	FRIDAY Viernes	Sábado
If yes, did you he ¿Ayudó a limpia Have any of your co ¿Usted sabe si algu Describe (who, v Describa (quién, ringto	elp clean up the in rlo? o-workers been il no de sus compan when): cuándo) : es did you work? , en qué fec , en qué fec	I with vomitin ñeros de traba chas trabajó? TUESDAY	g and/or diarrhe ajo ha estado enf WEDNESDAY	a? □ YES □ Fermo con diarre	ea o vámito?	
If yes, did you he ¿Ayudó a limpia Have any of your co ¿Usted sabe si algu Describe (who, v Describa (quién, viing	elp clean up the in rio? o-workers been il no de sus company when): cuándo) es did you work?	I with vomitin ñeros de traba chas trabajó? TUESDAY Martes	g and/or diarrhe ajo ha estado enf WEDNESDAY Miércoles	THURSDAY Jueves	FRIDAY Viernes	Sábado
If yes, did you he ¿Ayudó a limpia Have any of your cc ¿Usted sabe si algu Describe (who, v Describa (quién, ingto_ Which of these dat ¿Delal SUNDAY Domingo	elp clean up the in rlo? workers been il no de sus compain when):	l with vomitin ñeros de traba chas trabajó? TUESDAY Martes	g and/or diarrhe ajo ha estado enf WEDNESDAY Miércoles	a? □ YES □ fermo con diarre THURSDAY Jueves	FRIDAY Viernes	Sábado
If yes, did you he ¿Ayudó a limpia Have any of your co ¿Usted sabe si algu Describe (who, v Describa (quién, ving	elp clean up the in rio? o-workers been il no de sus company when): cuándo) es did you work?	I with vomitin ñeros de traba chas trabajó? TUESDAY Martes	g and/or diarrhe ajo ha estado enf WEDNESDAY Miércoles	THURSDAY Jueves	FRIDAY Viernes	Sábado
If yes, did you he ¿Ayudó a limpia Have any of your co ¿ Usted sabe si algu Describe (who, v Describa (quién, ving	elp clean up the in rlo? o-workers been il no de sus compais when): cuándo) es did you work? nen qué fec MONDAY Lunes IY IN	I with vomitin ñeros de traba chas trabajó? TUESDAY Martes	g and/or diarrhe ajo ha estado enf WEDNESDAY Miércoles	THURSDAY Jueves	FRIDAY Viernes	Sábado

MDH Minne Depar	
Describa	
	or serve any drinks, including adding garnish or ice? YES NO vió bebidas, incluyendo el hielo o adornos/decoraciones?
Describe: Describa	
go food)? □ ¿Preparó (cort	re any ready-to-eat foods, like salads, breads, or chips (including garnishing plates and packaging to YES NO \(\delta\), manipul\(\delta\) alimentos que est\(\alpha\) n listos para comer (pre-hechos), como ensaladas, panes, o las \('\delta\) (incluyendo el adorno o empaquetado de estos alimentos pre-hechos)?
Describe: Describa	·
What were voi	ur other job duties?
	n sus otras funciones del trabajo?
Describe:	
Describa	
i tiene diarrea o	vomiting or diarrhea, it is important that you not return to work in food service for at le 72 hours after your recovery. vómito, es importante que no regrese a trabajar en servicios de comida por 72 horas despu de recuperarse.
ii tiene diarrea o	72 hours after your recovery. vómito, es importante que no regrese a trabajar en servicios de comida por 72 horas despu
ii tiene diarrea o	72 hours after your recovery. vómito, es importante que no regrese a trabajar en servicios de comida por 72 horas despu
ii tiene diarrea o	72 hours after your recovery. vómito, es importante que no regrese a trabajar en servicios de comida por 72 horas despu
ii tiene diarrea o	72 hours after your recovery. vómito, es importante que no regrese a trabajar en servicios de comida por 72 horas despu
ii tiene diarrea o	72 hours after your recovery. vómito, es importante que no regrese a trabajar en servicios de comida por 72 horas despu
ii tiene diarrea o	72 hours after your recovery. vómito, es importante que no regrese a trabajar en servicios de comida por 72 horas despu
ii tiene diarrea o	72 hours after your recovery. vómito, es importante que no regrese a trabajar en servicios de comida por 72 horas despu
ii tiene diarrea o	72 hours after your recovery. vómito, es importante que no regrese a trabajar en servicios de comida por 72 horas despu
ii tiene diarrea o	72 hours after your recovery. vómito, es importante que no regrese a trabajar en servicios de comida por 72 horas despu
ii tiene diarrea o	72 hours after your recovery. vómito, es importante que no regrese a trabajar en servicios de comida por 72 horas despu
ii tiene diarrea o	72 hours after your recovery. vómito, es importante que no regrese a trabajar en servicios de comida por 72 horas despu
ii tiene diarrea o	72 hours after your recovery. vómito, es importante que no regrese a trabajar en servicios de comida por 72 horas despu
ii tiene diarrea o	72 hours after your recovery. vómito, es importante que no regrese a trabajar en servicios de comida por 72 horas despu



Appendix 11c: Employee Interview Salmonella (English)

To obtain this document, please contact health.foodill@state.mn.us or 651-201-5655.

SALM	ota nent <i>of</i> H	ealth		Date of Interview:// Interviewer:/
		FACILITY • LOCA Employee Intervie		
investigation that may	be associate and stop tra	ed with the facility where you wo ansmission. We want to ask you	ork. The purp	vorking on a foodborne illness outbreak lose of the investigation is to learn the bout your work duties in food service an
health officials involve	d in this out		ess to the pr	is considered private data. Only public ivate data. Do we have your permission work? YES NO
happened and prevent won't know if you coul	further tran d spread illn	ısmission. If you don't answer qu	uestions, you	s help us understand how this outbreak will be excluded from work because wo ntact epi)
Salmonella, you will b submit stool specimer Stool kits and testing a	e excluded f is, you will b re free of ch	rom work until two stool sampl	es in a row t we won't kn hen they are	
Name (last, first):			DOB:	// Male Female Othe
Signature:			or	Phone Interview (verbal consent):
Address:			City	
Zip:				
Zip:				
Zip: Job Title/Description:		wing symptoms since August 1st	Phone	
Zip: Job Title/Description:			Phone	
Zip:	of the follow	wing symptoms since <u>August 1st</u>	Phone	
Zip:	of the follow	wing symptoms since <u>August 1st</u>	Phone	:
Zip:	of the follow	wing symptoms since August 1st Onset date/time://_	Phone	Recovery:/
Zip:	of the follow	wing symptoms since August 1st Onset date/time://_ Onset date/time://	Phone	Recovery:/
Zip:	of the follow	wing symptoms since August 1st Onset date/time://_ Onset date/time://	Phone	Recovery://
Zip:	of the follow	Onset date/time:// Onset date/time:// Onset date/time:// Duration of diarrhea:/	Phone	Recovery://
Zip:	of the follow	Onset date/time:// Onset date/time:// Duration of diarrhea:/	Phone	Recovery://
Zip: Job Title/Description: Have you had any Nausea Vomiting Cramps Diarrhea # stools/24 hrs Bloody stools Fever First symptom:	of the follow	onset date/time:// Onset date/time:// Duration of diarrhea: ° F	Phone	Recovery://
Zip:	of the follow	Onset date/time:// Onset date/time:// Duration of diarrhea: ° F Onset date/time://	Phone	Recovery:/
Zip: - Have you had any Nausea - Vomiting - Cramps - Diarrhea - # stools/24 hrs - Bloody stools - Fever - First symptom: - Other symptoms: - When did you fee	of the follow	onset date/time:// Onset date/time:// Duration of diarrhea: ° F	Phone	Recovery://
Zip:	of the follow OY ON	wing symptoms since August 1st Onset date/time:// Onset date/time:/_/ Duration of diarrhea: ° F Onset date/time:/_/ recovered?//	Phone	Recovery:/
Zip: Job Title/Description: Have you had any Nausea Vomiting Cramps Diarrhea # stools/24 hrs Bloody stools Fever First symptom: Other symptoms: When did you fee ILL EMPLOYEES • Did you visit a hea	of the follow OY ON	wing symptoms since August 1st Onset date/time:// Onset date/time:/_/ Duration of diarrhea: ° F Onset date/time:/_/ recovered?/_/ vider for the illness? □ YES	Phone	Recovery:/
Zip: Job Title/Description: Have you had any Nausea Vomiting Cramps Diarrhea # stools/24 hrs Bloody stools Fever First symptom: Other symptoms: When did you fee If yes, when?	of the follow OY ON OY ON OY ON OY ON OY ON OY ON It completed with care provided the care provided to the follow of the	wing symptoms since August 1st Onset date/time:// Onset date/time:/_/ Duration of diarrhea: ° F Onset date/time:/_/ recovered?// vider for the illness? □ YES Where?	Phone	Recovery:/

	LOYEES				Employee Na	me:	
. Do	you work at any of	that food comit	o facilities?	DVEC DN			
	f yes, where?						
	e any members of	•					
	omiting (onset: _				rever LIY LIN	Blood in s	STOOL LY LIN
	Diarrhea (onset:						
	e any of your co-v						
ı	Describe (who, wh	en):					
_	ugust 14 - 19:						
• Wh	ch of these dates	MONDAY	TUESDAY	WEDNESDAY	THURSDAY	FRIDAY	SATURDAY
	14	15	16	17	18	19	SATORISAT
	DY DN						
	□Y □N	□Y □N	□Y □N	□Y □N	\square Y \square N	□Y □N	□Y □N
 Dig 	you make or serve			-			and packaging to-
• Did	you make or serve Describe: you prepare any r ood)?	eady-to-eat for		s, breads, or chip	s (including gar	nisning places	
• Did	Describe: you prepare any r	eady-to-eat foo	ods, like salad				
Did go f	Describe: you prepare any r lood)?	eady-to-eat foo	ods, like salad				
Did go i	Describe:	eady-to-eat for INO	ods, like salad				
Did go i	oescribe: you prepare any rood)?	eady-to-eat for INO	ods, like salad				
Did go i	oescribe: you prepare any rood)?	eady-to-eat for INO	ods, like salad				
Did go i	oescribe: you prepare any rood)?	eady-to-eat for INO	ods, like salad				
Did go i	oescribe: you prepare any rood)?	eady-to-eat for INO	ods, like salad				
Did go i	oescribe: you prepare any rood)?	eady-to-eat for INO	ods, like salad				
Did go i	oescribe: you prepare any rood)?	eady-to-eat for INO	ods, like salad				
Did go i	oescribe: you prepare any rood)?	eady-to-eat for INO	ods, like salad				
Did go t Wh	oescribe: you prepare any rood)?	eady-to-eat for INO	ods, like salad				
Did go i	oescribe: you prepare any rood)?	eady-to-eat for INO	ods, like salad				



Appendix 11d: Employee Interview Salmonella (Spanish)

To obtain this document, please contact health.foodill@state.mn.us or 651-201-5655.

MDH Minnesota Department of Health	Date of Interview:/ Interviewer:
	LOCATION terview Form
The Minnesota Department of Health (MDH) and Ramsey Co investigation that may be associated with the facility where source of the outbreak and stop transmission. We want to as any recent illness you may have had.	you work. The purpose of the investigation is to learn the
restaurante donde usted trabaja. El propósito de esta inve	o unas quejas de enfermedades que están asociadas con el estigación es entender la causa de las enfermedades y parar u trabajo y acerca de enfermedades que podría haber tenido
<u>PRIVACY:</u> Any information you give to us about yourself (incl health officials involved in this outbreak investigation will ha to also share this information with management staff at the	ve access to the private data. Do we have your permission
Responder a la entrevista es totalmente voluntario y toda únicas personas que podrían tener acceso a esta informac ¿Podemos compartir esta información con su jefe?	
VOLUNTARY: You are not required to answer questions. How happened and prevent further transmission. If you don't answon't know if you could spread illness to others. Will you answer some brief questions? ☐ YES ☐ NO (exc	swer questions, you will be excluded from work because we
Si hay preguntas que no desea contestar, puede no haceri descubrir la causa del brote y prevenir más enfermedades trabajo porque no podremos evaluar si usted puede trans	. Si no responde a las preguntas, usted será excluido del
STOOL SAMPLE: We will be testing stool samples to see if e food). You must submit two stool samples, collected at leas Salmonella, you will be excluded from work until two stool submit stool specimens, you will be excluded from work be Stool kits and testing are free of charge. You will be given res	st 24 hours apart. If you have been ill, or test positive for samples in a row test negative for Salmonella. If you don't eause we won't know if you could spread illness to others.
se puede propagar a través de los alimentos). Debe envia de diferencia. Si ha estado enfermo(a) o ha dado positivo que usted tenga dos muestras seguidas que sean negativo	ra ver si los empleados tienen Salmonella (una bacteria que r dos muestras de heces, recolectadas con al menos 24 horas en la prueba de Salmonella, se le excluirá del trabajo hasta as por Salmonella. Si no envía sus muestras de heces, será ted puede contagiar a otras personas. Los kits para tomar las gratis. Se le darán los resultados cuando estos estén
Will you submit stool samples? $\ \square$ YES $\ \square$ NO (exclusions	apply – contact epi)
¿Está dispuesto(a) a enviar muestras de heces para a	ınalizar?

Photo of example Employee Interview Form Salmonella (Spanish), page 1.

lame (last, first):				Male Female Other
lombre (apellido, n	ombre)		Edad	Hombre Mujer Otro
ignature: irma			or	Phone Interview (verbal consent): Entrevista por el teléfono
)irección			Ciudad	1
ip: ódigo postal				
			numero	o de teléfono
ob Title/Description Combre del puesto/l				
ornbre dei puesto/t	rescripcion de	тивијо		
		wing symptoms since enfermo con los siguientes si		
Nausea				
Náusea Vomiting		Onset date/time: /	/	Recovery://
Vómito	□Y □N	Fecha/hora de c		Fecha/hora cuando se recuperó
Cramps Cólicos	□Y □N			
Diarrhea Diarrea	□Y □N	Onset date/time:/_ Fecha/hora de co	/ omienzo	
# stools/24 hrs ¿Cuántas vece en 24 horas?		Duration of diarrhea:		
Bloody stools ¿Notó sangre las heces?	en 🗆 Y 🗆 N			
Fever Calentura/fieb	re □Y □N	Temperature:° Temperatura	F	
First symptom Primer síntom		Onset date/time:/_ Fecha/ hora de primer síni		_
I				
Otros sintoma When did you Cuándo se rec	feel complete	d recovered?//_		or □ still feeling sick Todavía tiene síntomas
L EMPLOYEES	ipero:			roduria delle silitorius
Did you visit a h	oveedor de sal	vider for the illness? □Y [lud médica para esta enferm where? ¿Dónde?		u submit a stool sample? □Y □N a su médico una muestra de heces? _ Hospitalized overnight? □Y □N ¿Fue hospitalizado (paso la noche en el
hospital)?				
	_	diarrhea and/or vomiting? nía diarrea/vómito?	□ YES □ N	0
If yes, when	•		If no when did v	ou return to work?

				Employee Na	me:	
ALL EMPLOYEES						
Do you work at any ¿Trabaja en otros re			da?			□ YES □ NO
If yes, where?						
¿dónde?				es su horario?		
 Have any members ¿Desde el 				_	f	□ YES □ NO
Vomiting (onset:	/) [Y □N Crar	mps □Y □N	Fever □Y □N Calentura/fieb		stool □Y □N re en las heces
Diarrhea (onset: ¿En qué fecha le co						
Have any of your co ¿Usted sabe si algu						
Describe (who, v	vhen):					
Quién, cuándo						
Duringto						
 Which of these date ¿Del al 	es did you work , en cuáles fech					
SUNDAY	MONDAY	TUESDAY	WEDNESDAY	THURSDAY	FRIDAY	SATURDAY
14	15	16	17	18	19	
□Y□N	\square Y \square N	□Y □N	□Y□N	□Y □N	\square Y \square N	□Y □N
□Y □N	\square Y \square N	□Y□N	□Y□N	□Y □N	\square Y \square N	□Y □N
During to	:					
Del:	_	_				
 Did you do any food ¿Preparó (cortó, mo 						
Describe:						
Did you make or se					10	
¿Preparó o sirvió be			_			
Describe:						
Describe: Did you prepare any ready-to-eat foods, like salads, breads, or chips (including garnishing plates and packaging t go food)? ☐ YES ☐ NO ¿Preparó (cortó, manipuló) alimentos que están listos para comer (pre-hechos), como ensaladas, panes, o las pagitas "chips" (incluyendo el adorno o empaguetado de estos alimentos pre-hechos)?						
Describe:						
papitas "chips" (incluyendo el adorno o empaquetado de estos alimentos pre-hechos)? Describe:						
 What were your oti ¿Cuales fueron sus 	•	aci trabajo.				
	-	-				
¿Cuales fueron sus	-	-				SAI



Appendix 11e: Employee Interview Waterborne

To obtain this document, please contact health.foodill@state.mn.us or 651-201-5655.

	DH Minneso Departm		Facility N	lame				
			Employee In	terview				
asso	ciated with the facil	lity where y	Ith (MDH) is working on a wa you work. The purpose of the you questions about your wa	e investigation i	is to learn the sour	rce of the	e outbre	ak and
heal	th officials involved	in this out	e to us about yourself (includ break investigation will have management staff at the fac	access to the p	rivate data. Do we	have yo	our perm	
happ dution	pened and prevent t es restricted) becau you answer some b	further tran se we won' rief questio	to answer questions. However the service of the ser	er questions, yo Ilness to others sions apply – co	ou may be exclude ontact epi)	d from w	ork (or y	our
path	nogens at the MDH	lab. Stool k	ill, we may ask you to provid its and testing are free of ch			en they	are avail	able.
							Female	
-						•		•
Zip:			Phon	Phone:				
Job 1	Title/Description: _							
•			a and/or vomiting since XXX	<u>(?</u> □ YES □			J	
į	Have you been ill v	vith diarrhe	a and/or vomiting since XXX	<u>(?</u> □ YES □	l no	/	J	
Ė	Have you been ill v Vomiting	vith diarrhe	a and/or vomiting since XXX Onset date/time:/	<u>1</u> 2 □ YES □] NO Recovery:		J	
Ė	Have you been ill v Vomiting Cramps	vith diarrhe	ea and/or vomiting since XXX Onset date/time:/_	2] NO Recovery:	_/	J	
•	Have you been ill w Vomiting Cramps Diarrhea	vith diarrhe	a and/or vomiting since XXX Onset date/time:/_ Onset date/time:/_	2	Recovery:	_/	J	
•	Have you been ill v Vomiting Cramps Diarrhea # stools/24 hrs	vith diarrhe	a and/or vomiting since XXX Onset date/time:/_ Onset date/time:/_	Pres □ □ YES □ □ □ □ □ □ □ □ □ □ □ □ □ □ □ □ □ □ □	Recovery:	_/	J	
•	Have you been ill v Vomiting Cramps Diarrhea # stools/24 hrs Bloody stools	vith diarrhe OY ON OY ON OY ON OY ON OY ON	onset date/time:/_ Onset date/time:/_ Onset date/time:/_ Duration of diarrhea:/	YES C	Recovery: Recovery: Recovery: (if unsure of date:	_/	J	
•	Have you been ill v Vomiting Cramps Diarrhea # stools/24 hrs Bloody stools Fever	vith diarrhe OY ON OY ON OY ON OY ON OY ON	onset date/time:/_ Onset date/time:/_ Onset date/time:/_ Duration of diarrhea:° f	YES C	Recovery: Recovery: Recovery: (if unsure of date:	_/	<i>J</i>	
•	Have you been ill v Vomiting Cramps Diarrhea # stools/24 hrs Bloody stools Fever First symptom: Other symptoms:	vith diarrhe	onset date/time:/_ Onset date/time:/_ Onset date/time:/_ Duration of diarrhea:° f	YES C	Recovery: Recovery: Recovery: (if unsure of date:	/ s/times)	/	
• - - - - - - -	Have you been ill v Vomiting Cramps Diarrhea # stools/24 hrs Bloody stools Fever First symptom: Other symptoms: When did you feel of	vith diarrhe	Onset date/time:/_ Duration of diarrhea: ° f Onset date/time: /	2	PRECOVERY: Recovery: Recovery: still:	/ s/times)	/	
	Have you been ill v Vomiting Cramps Diarrhea # stools/24 hrs Bloody stools Fever First symptoms: When did you feel of	vith diarrhe	onset date/time:/_ Onset date/time:/_ Duration of diarrhea: ° f Onset date/time:/_ Temperature: ° f Onset date/time:/_ cool sample for testing?	Z VES C days/hours F YES (conta	Recovery:	s/times)		
	Have you been ill v Vomiting Cramps Diarrhea # stools/24 hrs Bloody stools Fever First symptom: Other symptoms: When did you feel of MPLOYEES Are you willing to p Did you visit a heal	orovide a st	onset date/time:/_ Onset date/time:/_ Onset date/time:/_ Duration of diarrhea: ° f Onset date/time:/_ Temperature: ° f Onset date/time:/_ recovered?// recovered?/_/ recovered?/_/ recovered?/_/ recovered?/_/ recovered?/_/ recovered?/_/ recovered?/_/ recovered?/_/ recovered?/_/	Z	Recovery:	s/times) feeling s	□ YES	
	Have you been ill v Vomiting Cramps Diarrhea # stools/24 hrs Bloody stools Fever First symptom: Other symptoms: When did you feel of EMPLOYEES Are you willing to p Did you visit a heal	orovide a st	onset date/time:/_ Onset date/time:/_ Onset date/time:/_ Duration of diarrhea: Temperature: ° f Onset date/time:/_ cool sample for testing? wider for the illness?	days/hours	Recovery: Recovery: Recovery: or	s/times) feeling s	□ YES	
ILL E	Have you been ill v Vomiting Cramps Diarrhea # stools/24 hrs Bloody stools Fever First symptom: Other symptoms: When did you feel of MPLOYEES Are you willing to p Did you visit a health of yes, when? Did you work while	orovide a st	Onset date/time:/_ Onset date/time:/_ Duration of diarrhea: Temperature: ° f Onset date/time:/_ Temperature: ° f onset date/time:/_ recovered?/_ wider for the illness? YE Where? arrhea and/or vomiting?	days/hours F YES (conta	ORCOVERY: Recovery: Recovery: Still: or	s/times) feeling s might?	□ YES	□NO
	Have you been ill v Vomiting Cramps Diarrhea # stools/24 hrs Bloody stools Fever First symptom: Other symptoms: When did you feel of EMPLOYEES Are you willing to p Did you visit a heal If yes, when? Did you work while If yes, when?	orovide a store care pro-	Onset date/time:/_ Onset date/time:/_ Duration of diarrhea: Temperature: ° f Onset date/time:/_ Temperature: ° f onset date/time:/_ recovered?/_ wider for the illness? YE Where? arrhea and/or vomiting?	Z	Recovery: Recovery: Recovery: or	s/times) feeling s might? mple?	□ YES	□NO

MDH Minnesota Department of Health		ee Name:
ALL EMPLOYEES		
Do you work at any other aquatic facilities?		□ NO
If yes, where? How ofte		
Do you remember any vomiting or fecal incidents at the facility?	☐ YES	□ NO
Describe (who, where, when):		
If yes, did you help clean up the incident?		
If you have been ill with diarrhea, it is important that you not go sw the end of your symptoms.	vimming for	at least 2 weeks following
, , ,		



Appendix 12a: Environmental Health Checklist When Responding to a Suspected Bacterial Intoxication Outbreak

- 1. Ask management if they have received any illness complaints. If they have, and the complaints were not reported to EH, inform them that this is a violation of the food code and that all future complaints need to be reported.
- Because bacterial intoxications are not spread by person-to-person transmission but rather
 by ingesting a food that has been time/temperature abused and has developed toxins,
 employee interviews are not necessary. However, it is still important to ask management
 about any recent illness among employees, as employees may have eaten the same food
 item.
- 3. Obtain credit card receipts, reservation lists, online reservation lists (ex: Open Table) and/or takeout/carry out orders for the meal date in question. Provide these to Epi.
- 4. Obtain restaurant menu (if different from online menu) and ask if the establishment had any specials on the date in question.
- 5. Provide education on bacterial intoxications to management.
- 6. While on-site, conduct an Environmental Assessment and provide findings to Epi:
 - Review food flows of particular item(s) of interest and determine the potential for time/temperature abuse of those food items.
 - Does the establishment maintain temperature logs? Review available logs.
 - Take temperatures of foods both in hot and cold-holding.
 - Any cooling violations observed-issues with temperature or cooling methods?
 - Any reheating issues?
 - Review hand-hygiene: Adequate handwashing? Bare-hand contact with RTE?
 - Note violations and provide appropriate corrective actions
- 7. If Epi suspects and outbreak of *Staph. aureus*, ask management if any employee has a cut or open wound on hands or arms. During the observation period try to view workers hands to see if there are noticeable cuts/sores. And observe handwashing procedures.
- 8. Is any of the suspect food item that would have been served on the meal date in question remaining at the establishment? If yes, set it aside-do not serve. Notify Epi and discuss if sampling would be appropriate. If yes, Epi can help coordinate the collection of food samples by MDA.
- 9. After appropriate sampling has occurred, or if Epi determines sampling would not be appropriate, ensure the remaining food in question is completely discarded.



Appendix 12b: Environmental Health Checklist When Responding to *Campylobacter* Illness

- 1. Ask management if they have received any illness complaints. If they have, and the complaints were not reported to EH, inform them that this is a violation of the food code and that all future complaints need to be reported.
- Ask management if they are able to provide itemized receipts for the patrons who ate the suspected food item. This will help focus patron calling and help us better understand how many may have consumed the item.
- 3. Visit the restaurant to conduct an environmental assessment and focus on the preparation of the suspected food item. If they only make the suspected food item a couple times a week, please schedule a time to watch the preparation/cooking process from start to finish (e.g. liver pate).
 - What ingredients go into the suspect food item?
 - Are final cooking temperatures taken?
 - Do they have any temperature logs that include cook temperatures?
 - Verify the final cooking temperature of the suspected food item.
 - Any cross-contamination potential during storage or preparation?
 - Review hand-hygiene: Adequate handwashing? Bare-hand contact with RTE?
- 4. Verify the source of the suspected food item. Ask about any recent changes in suppliers.
- 5. Ask management about any recent illness among employees, as employees may have eaten the same food items and become ill. If recently ill staff are identified, find out if they ate the suspect food item.
- 6. Provide factsheets and education materials to management on *Campylobacter*: <u>CAMPYLOBACTERIOSIS (PDF)</u>
 - (https://www.health.state.mn.us/diseases/campylobacteriosis/campy.pdf)
 - <u>Chefs, Cooks, and Caterers: Cook Chicken Liver Like It's Chicken (It Is) (PDF)</u>
 (https://www.cdc.gov/nceh/ehs/docs/factsheets/chicken-liver-infographic-p.pdf)

Additional follow-up during outbreaks:

- 7. If Epi feels employee interviews are warranted, interview all employees with the provided interview form. Ensure ill employees are properly excluded.
- 8. If the restaurant is unable to provide itemized receipts for patrons, then obtain credit card receipts, reservation lists, online reservation lists (e.g., Open Table) and/or takeout orders for the meal date in question. Provide these to Epi as soon as possible so additional patrons can be contacted.

- 9. Is any of the suspect food item that would have been served on the meal date in question remaining at the establishment? If yes, set it aside-do not serve. Notify Epi and discuss if sampling would be appropriate. If yes, Epi can help coordinate the collection of food samples by MDA.
- 10. After appropriate sampling has occurred, or if Epi determines sampling would not be appropriate, ensure the remaining food is completely discarded.
- 11. Obtain restaurant menu (if different from online menu) and ask if the establishment had any specials on the date in question. Provide menu to Epi.



Appendix 12c: Environmental Health Checklist When Responding to a *Cryptosporidium* Outbreak

- 1. Pool should be closed immediately and hyperchlorinated per CDC guidelines:
 - a. If stabilizer is NOT used in the pool, hyperchlorinate to 20 parts per million (ppm) for 12.75 hours (13 hours).
 - i. See <u>Hyperchlorination to Kill Cryptosporidium When Chlorine Stabilizer is NOT in Water (PDF)</u>
 (https://www.cdc.gov/healthywater/swimming/pdf/hyperchlorination-to-kill-crypto-when-chlorine-stabilizer-is-not-in-the-water.pdf) for more information.
 - b. If stabilizer is used in the pool, and the cyanuric acid concentration is 1–15:
 - i. Raise the free chlorine to 20 ppm and maintain for 28 hours, or
 - ii. Raise the free chlorine to 30 ppm and maintain for 18 hours, or
 - iii. Raise the free chlorine to 40 ppm and maintain for 8.5 hours
 - See <u>Hyperchlorination to Kill Cryptosporidium When Chlorine Stabilizer is in Water (PDF)</u>
 (https://www.cdc.gov/healthywater/swimming/pdf/hyperchlorination-to-kill-crypto-when-chlorine-stabilizer-is-in-the-water.pdf)for more information.
 - If the cyanuric acid concentration is more than 15 ppm, lower the concentration to 1–
 15 ppm by draining partially and adding fresh water without chlorine stabilizer before attempting to hyperchlorinate.
 - d. Pools must be held at the appropriate concentration for the entire length of time (e.g., 20 ppm for a full 12.75 hours) and someone should monitor the pool to ensure this level is maintained.
 - e. All pools effected should be held at this level (e.g., kiddie pool, slides, lazy river). Keep slides running, and leave toys and floaties in the pool to sanitize as well.
 - f. A 2-3-day shut-down time during hyperchlorination should be expected. Normal chlorination kills crypto naturally in 10.6 days.
 - g. Discourage the use of dechlor to bring down chlorine levels after the appropriate length of time has been reached. Dechlor doesn't work immediately, so often times more and more is dumped in until there is no chlorine left. Either let the chemical levels come down naturally or add more water to the pool before reopening.
- 2. Provide factsheet to operator on crypto and ask that they post signs around pool. A few examples are provided below:
 - a. <u>Cryptosporidiosis (Cryptosporidium) (PDF)</u>
 (https://www.health.state.mn.us/diseases/cryptosporidiosis/crypto.pdf)

- b. <u>Important Notice to All Swimmers (PDF)</u> (https://www.health.state.mn.us/diseases/waterborne/healthyswim.pdf)
- c. Hyperchlorinating is only effective until the next ill swimmer enters the water. It is important to provide education.
- 3. Ask about fecal accidents in the pool and request copies of the pool logs dating back to a few weeks before the incident date (exact date can be discussed with lead Epi).
- 4. Epi may request reservation lists to contact additional guests or ask Environmental Health to conduct interviews of all aquatic staff (this will be determined by lead epi).
 - a. Staff with crypto-like symptoms (diarrhea) should be excluded for 2 weeks after their last symptom of diarrhea.

^{*}During a crypto investigation, MDH usually does not test the water for crypto (results take too long and if negative, it doesn't tell us that the parasite is not in the pool).



Appendix 12d: Environmental Health Checklist When Responding to a Single Hepatitis A Virus Case

- 1. Contact the establishment and ask management about recent employee illness including diarrhea, vomiting and jaundice
- 2. Make sure the ill worker has been excluded and let management know when the employee can return to work (Epi will provide the return-to-work date).
- 3. Ask about the ill workers work schedule. Obtain work schedule for the past 3 weeks and provide to Epi.
- 4. Ask about the ill workers specific job duties (do they serve beverages, handle ice, garnish plates, handle clean dishes/utensils, prep food, etc.). Determine if they handle any RTE foods with bare hands.
- 5. Put the symptom tracking form in place. Management should screen employees through the dates on the form. If anyone reports symptoms consistent with HepA, they should notify their inspector. The inspector should notify Epi if illness is reported.
- 6. Provide HepA factsheets and educational materials to management and ask that they share information on the signs and symptoms of HepA with all staff. Epi can provide sample letters or additional information, if needed. Hepatitis A (PDF)
 Hepatitis/a/hepafacts.pdf)
- 7. While on site, conduct an environmental assessment:
 - a. Review the illness log
 - b. Observe hand-hygiene (e.g., no bare-hands with ready-to-eat foods and handwashing)
 - c. Are gloves available and used when required?
 - d. Are hand sinks properly stocked?
- 8. Provide education on the importance of good hand-hygiene, no bare hand contact with ready-to-eat foods, and illness reporting by employees (both symptoms and diagnosed illnesses)
- Instruct the establishment to clean and sanitize properly.
 - a. The establishment should contact their chemical supplier to obtain a product that has a "Hepatitis A claim" to clean all surfaces.
 - i. If they can't find a product with a HepA claim, then a product with a norovirus claim would be sufficient.
 - ii. If they don't have a chemical supplier, they can use 2,500 ppm bleach (3/4 cup per 1 gallon) with a 5-minute contact time.
 - iii. All products must be appropriate for food contact surfaces and used for the correct contact time, per the product label.

- b. Wash, rinse, and sanitize all food contact surfaces, equipment, and utensils in the kitchen area.
- c. Clean and sanitize the inside of the ice bin, door handles, faucet handles, tabletops, etc. (any areas where people touch).
- d. Clean and sanitize restrooms that the ill staff member may have used.
- 10. If the employee worked while ill any ready-to-eat food items that would have been prepared or handled by that employee must be discarded. This includes ice from the ice machine.
- 11. Epi will provide guidance on whether postexposure prophylaxis (PEP) is necessary for coworkers



Appendix 12e: Environmental Health Checklist When Responding to a single Legionella case with spa exposure

Records review & discussions for management

- 1. Visit the establishment and review the pool and spa logs for the last month to see if they have been running appropriately. Provide copy of logs to Epi.
- 2. Have there been any complaints from patrons or staff?
- 3. Provide *Legionella* factsheet to management and ask that they share information on the signs and symptoms of *Legionella* with all staff. <u>Legionnaires' Disease (state.mn.us)</u>
- 4. Provide CDC best practices guide to management as a resource: <u>Disinfection of Hot Tubs</u> that Contain Legionella (cdc.gov).
- 5. If the facility is a vacation home rental, here are some additional resources that may be useful:
 - a. Considerations for Vacation Rental Owners and Managers (cdc.gov)
 - b. Residential Swimming Pool and Spa Rentals (PDF)
 (https://www.health.state.mn.us/communities/environment/recreation/pools/docs/residentialpoolfags.pdf)
- 6. Have there been any maintenance issues (broken pump, spa closed, etc.)? If so, what issues and when?
- 7. Ask management how often they clean, scrub, and refill the spa.
- 8. Are there any water features onsite? (e.g., decorative fountains, kiddie pool spray features, etc.) Ask management how often are those cleaned and how?

Observations and spa check

- 9. Check the chemicals in the spa and see if they are at appropriate levels.
- 10. Check the walls and skimmers of the spa for any biofilm or slime build-up.
- 11. How is the ventilation in the pool area?
- 12. If you notice slime/biofilm buildup in the skimmers/spa walls or spa logs or chemicals appear off the establishment should plan for a remediation step.
 - a. Drain the spa then scrub and clean walls, skimmers, etc.
 - b. Backwash sand filters.
 - c. Refill the spa and then hyperchlorinate.
 - i. Maintain chlorine at 20ppm for a total of 10 hours.

- ii. During the 10 hours, leave the jets off for the first hour and then run the jets for the remaining 9 hours.
- iii. Let the spa levels come down naturally (no dechlor) to acceptable levels before reopening.

Additional follow-up for establishments with more than one sporadic case within a year

- 9. Close the spa immediately.
- 10. Collect samples using the Legionella Sampling Instructions provided by Epi.
- 11. Follow CDC guidance to disinfect the spa. <u>Disinfection of Hot Tubs that Contain Legionella</u> (cdc.gov).
- 12. Additional questions to ask management:
 - a. What type of filter(s) do they use? (sand, diatomaceous earth, cartridge)
 - b. When was the filter(s) last changed?
 - c. When were the filter(s) last backwashed?
 - d. Date spa was last drained and scrubbed?
 - i. What is their normal procedure for draining and cleaning the spa? Are they physical scrubbing spa to remove biofilm?
- 13. Once samples are taken and remediation is complete, EH and Epi can discuss next steps for reopening of the spa.



Appendix 12f: Environmental Health Checklist When Responding to a Norovirus Outbreak

- 1. Contact the establishment and have them begin gathering a contact list for all employees and credit card receipts, reservation lists, or takeout orders for the meal date in question. In addition, ask the following questions:
 - Has the business received any complaints? If they have and the complaints were not reported, inform them that this is a violation of the food code.
 - How many food service workers does the business employ?
- 2. Gather employee screening forms and copy enough interview forms. A unique form is developed by epi for each outbreak. The Tennessen warning is included on the form and must be read to each employee before the interview. Head out to restaurant as soon as possible.
- 3. Ask management what their illness policy is. Ask to see their illness log and assess recent employee illness.
- 4. Interview all employees, including management. If employees have been ill, they must be excluded for at least 72 hours after their last symptom of vomiting and diarrhea.
- 5. Ask ill employees if they would be willing to submit a stool sample. If so, obtain their name, address, and telephone number and coordinate with epi on getting stool kits out to employee.
- 6. Obtain credit card receipts, reservation lists, and/or takeout/carry out orders for meal date in question. Provide these to epi as soon as possible. These are used to interview additional patrons and determine if there is a particular food item that is contaminated.
- 7. Obtain restaurant menu (if different from online menu) and ask if the establishment had any specials on the date in question. Provide menu to epi as soon as possible. This is needed to interview additional patrons.
- 8. Put illness screening form in place so management can screen all employees before they begin their shift to ensure that they have not been recently ill.
- 9. Provide norovirus factsheets and educational materials to management.
- 10. While on site, conduct an environmental assessment. Review employee handwashing and bare-hand contact policies (e.g., minimizing bare-hands with ready-to-eat foods).
- 11. Wash, rinse, and disinfect all food contact surfaces, equipment, and utensils in the kitchen area. The establishment should contact their chemical supplier to obtain a product that has a "norovirus claim" to clean all surfaces. If they don't have a chemical supplier, they can use 1,000 ppm bleach (1/3 cup per 1 gallon) with a 5-minute contact time. Most quats are ineffective against norovirus. When using a food contact sanitizer at disinfection strength

- (like 1000ppm bleach), make sure to thoroughly rinse off equipment/surfaces after the 5-minute contact time has been reached.
- 14. It is also a good idea to clean and sanitize the inside of the ice bin, door handles, faucet handles, tabletops, etc. (any areas where people touch). If obtaining a product with a norovirus claim, management must make sure it is appropriate for food contact surfaces and read the label for proper application instructions (some products require a longer contact time and/or a rinse with potable water after disinfection). Here is the EPA list of disinfectants that are effective against norovirus (updated 2018): EPA's Registered Antimicrobial Products Effective Against Norovirus (PDF) (18.pdf)
- 12. If there have been employees who worked while ill or weren't excluded for an appropriate length of time and then handled/prepared food, consider discarding ready-to-eat food items that may have been contaminated. This includes ice from the ice machine.
- 13. If there is vomit in the establishment, the best way to prevent transmission is to physically remove it as soon as possible by scrubbing it off of the carpet/floor. Worker should wear gloves, discard all cloths/material used to clean up vomit and thoroughly wash hands after. Do not use a vacuum to clean vomit on carpeted areas. Vacuuming will aerosolize particles. You can use a steamer. Here is a factsheet on clean-up: Clean-up and Disinfection for Norovirus ("Stomach Bug") (PDF)
 [https://www.publichealthmdc.com/documents/Cleanup%20of%20Norovirus%20Poster.pdf]



Appendix 12g: Environmental Health Checklist When Responding to reports of Pseudomonas Dermatitis (Hot Tub Rash)

Records review & discussions for management

- 1. Visit the establishment and review the pool and spa logs for the last month to see if they have been running appropriately. Provide copy of logs to Epi.
- 2. Have there been any complaints from patrons?
- Provide information on the symptoms, transmission, and prevention of *Pseudomonas* to management: <u>Hot Tub Rash (Pseudomonas Dermatitis/Folliculitis)</u> (https://www.health.state.mn.us/diseases/pseudomonis/index.html)
- 4. Have there been any maintenance issues (broken pump, spa closed, etc.)? If so, what issues and when? Or any staffing issues where the CPO hasn't been available?
- 5. Ask management how often they clean, scrub, and refill the spa.

Observations and spa check

- 6. Check the chemicals in the spa and see if they are at appropriate levels.
- 7. Check the walls and skimmers of the spa for any biofilm or slime build-up.
- 8. If you notice slime/biofilm buildup in the skimmers/spa walls or spa logs or chemicals appear off the establishment should plan for a remediation step.
 - a. Drain the spa then scrub and clean walls, skimmers, etc.
 - b. Backwash sand filters.
 - c. Refill the spa and then hyperchlorinate.
 - i. Maintain chlorine at 20ppm for a total of 10 hours.
 - ii. During the 10 hours, leave the jets off for the first hour and then run the jets for the remaining 9 hours.
 - iii. Let the spa levels come down naturally (no dechlor) to acceptable levels before reopening.



Appendix 12h: Environmental Health Checklist When Responding to a *Salmonella* Outbreak

Employee Health

- 1. Determine if the establishment has an illness policy and review the details of that policy.
- 2. Review the employee illness log and assess recent employee illness.
- 3. Implement the illness-screening form so management can screen all employees before they begin their shift.
 - d. Anyone reporting illness must be excluded from work and referred to EH for reinterview.
 - e. Inform Lead Epi if this occurs.
- 4. Interview all employees, including management.
 - a. If an employee has been recently ill with any GI symptoms (time frame determined by Epi):
 - i. The employee is excluded until they test negative for Salmonella twice.
 - ii. Specimens must be collected at least 24 hours apart.
 - iii. The lead Epi can help arrange stool kit distribution.
- 5. Distribute stool kits to ALL employees, including management.
 - a. All employees must submit two stool samples, collected at least 24 hours apart, regardless of illness status.
 - b. Explain the stool kit requirement clearly to the PIC so he/she can facilitate follow-through with staff.
 - c. Stool kits must be returned to the Public Health Laboratory (coordinate with Epi).
 - d. Any employee who has not submitted a stool kit by the date chosen by EH/Epi will be excluded until kits are received.
 - e. Antibiotics are not recommended for most Salmonella infections. Taking antibiotics may prolong the duration of shedding of Salmonella in stool.

Customer and Menu/Food Information

- 6. Ask management if they have received any illness complaints.
 - a. If they have, and the complaints were not reported to EH, inform them that this is a violation of the food code and that all future complaints need to be reported.
- 7. Collect records to contact additional patrons from the meal date(s) in question, and provide them to the lead Epi:

- b. Credit card receipts with names
- c. Reservation lists
- d. Online reservation lists (ex: Open Table)
- e. Takeout/carry out orders
- f. Loyalty programs
- 8. Obtain a restaurant menu (if different from online menu), provide to Epi.
- 9. Ask if the establishment had any specials on the date(s) in question.
- 10. Collect a list of food suppliers.
 - a. This includes distributors, grocery stores, warehouse stores, etc.

Environmental Assessment

- 11. Review general cross contamination potential throughout the facility.
 - a. How does the establishment clean the kitchen areas (i.e. using a hose to spray the floors, wiping cloth bucket practices)?
 - b. How do they store food and utensils (i.e. dirty knives and utensils stored between prep tables, cutting boards with cloth underneath, raw above RTE in coolers)?
 - c. How do they prep food (i.e. same cutting boards for raw and RTE, improper handwashing between changing tasks), etc.?
- 12. Review food flows of particular item(s) of interest from receiving to service to determine the potential for cross contamination (by both hands and equipment).
- 13. Determine if the establishment maintains temperature logs and review, if available.
- 14. Take final cook temperatures of animal proteins.
- 15. Assess if "risky" foods are being served.
 - a. e.g.) Is the restaurant using raw shell eggs in any menu items: mayo, aioli, custards, desserts, hollandaise sauce, Bearnaise sauce, fancy drinks?
 - b. Any other food items of interest reported by Epi.
- 16. Ask if there have been any recent changes to the menu, food suppliers, or other unique events that occurred policy or practice-wise?
- 17. Review hand-hygiene (adequate handwashing? Bare-hand contact with RTE?).
- 18. Note violations and provide appropriate corrective actions.

Cleaning, Sanitizing, Condemnation and Embargo

- 19. Wash, rinse, and sanitize all food contact surfaces, equipment and utensils in the kitchen area.
 - a. Standard bleach and quaternary ammonia concentrations are effective against Salmonella.

- b. Thorough cleaning of all surfaces, both food-contact and non-food-contact, is important to stop further contamination.
- c. Consider steam cleaning surfaces that cannot be cleaned with sanitizer.
- 20. Embargo any remaining suspect food items from the meal date if available.
 - a. Notify Epi and discuss if sampling would be appropriate. If yes, Epi can help coordinate the collection of food samples by MDA.
- 21. After appropriate sampling has occurred, or if Epi determines sampling would not be appropriate, ensure the remaining food in question is completely discarded.
- 22. Discard any ready-to-eats foods prepared by ill workers.

Communication

23. Provide Salmonella factsheet to management:

MDH <u>Salmonella (PDF)</u> (https://www.health.state.mn.us/diseases/salmonellosis/salmonella.pdf)

- 24. Establish the best method for ongoing communication with both Epi and the establishment regarding:
 - a. Employee stool sample results and employee exclusion.
 - b. Additional questions about food handling practices in the restaurant.
 - c. Addition questions about invoices, purchasing, and financial records.



Appendix 12i: Environmental Health Checklist When Responding to a *Vibrio* infection


- 1. Ask management if they have received any illness complaints. If they have, and the complaints were not reported to EH, inform them that this is a violation of the food code and that all future complaints need to be reported.
- 2. Identify which oysters were served on the meal date(s) in question.
- 3. If the case gives us permission to share their name with the establishment, request their receipt from the establishment.
- 4. Obtain tags and invoices for all raw oysters that would have been served on the meal date(s) in question. Make sure to cross-reference the tags and invoices to ensure they match up and correspond to the oysters that would have been served on those date(s).
- 5. Obtain oyster/raw seafood menu and ask if the establishment had any specials on the date in question. Provide the menu to Epi.
- 6. Conduct an environmental assessment and focus on oyster handling from receiving to service:
 - How are the oysters received? Any receiving temperatures taken?
 - Review storage practices: Any temperature issues observed during storage? Any comingling issues observed? Are oysters kept in live tanks?
 - Are they maintaining temperature logs for cold-holding?
 - Any bare-hand contact observed? Adequate handwashing observed?
 - Are tags and invoices kept for at least 90 days?
- 7. Are any oysters remaining from the same lot that would have been served on the meal date in question? If yes, set aside-do not serve. Notify Epi and discuss if sampling would be appropriate. If yes, Epi can help coordinate the collection of food samples by MDA.
- 8. After appropriate sampling has occurred, or if Epi determines sampling would not be appropriate, ensure the remaining oysters (from the meal date in question) are discarded.
- 9. Ask management about any recent illness among employees, as employees may eat oysters. If recently ill staff are identified, find out if they are oysters and what type.
- 10. Provide factsheets and education materials to management on Vibrio:
 - VIBRIO INFECTION (Vibrio) (PDF)
 (https://www.health.state.mn.us/diseases/vibrio/vibrio.pdf)
 - Vibrio and Oysters (https://www.cdc.gov/vibrio/vibrio-oysters.html)

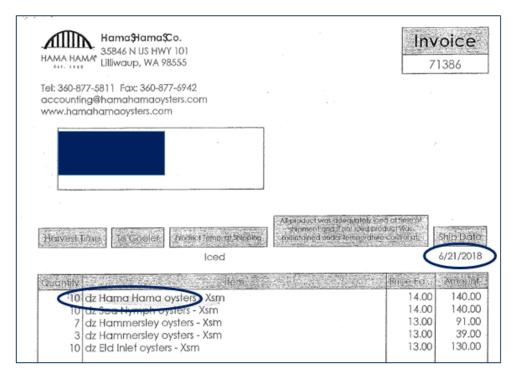
Additional follow-up during outbreaks:

- 11. If Epi feels employee interviews are warranted, interview all employees with the provided interview form. Ensure ill employees are properly excluded.
- 12. Ask management if they are able to provide itemized receipts for the patrons who ate the suspected food item (e.g. Any receipt with oysters). This will help focus patron calling and help us better understand how many may have consumed the item.
- 13. If the restaurant is unable to provide itemized receipts for patrons, then obtain credit card receipts, reservation lists, online reservation lists (e.g. Open Table) and/or takeout orders for the meal date in question. Provide these to Epi as soon as possible so additional patrons can be contacted.

Example of a receipt with matching oyster tags and invoices:







PERSONANCE KEEP REHIKGERATED	PO. Box 1407; Homes ACS (907) 299-248	AX-5547-SS
ORIGINAL SHI	PER'S CENT. No. IF OTHER TRUTCAS	OVE
HARVEST DATE	JUN 1 8 2018 64 55	1 Q 2018
HARVEST LOC	TION: HALIBUT COVE KACHENO	AVAX
TYPE OF SHEL	LIFISI GLACIER PONT OYSTERS	
PRODUCT OF	JEAN FARM HAISED	
QUANTITY OF	SHELLFISH: BEE COUNTY	
THIS TAG IS R	EQUIRED TO BE ATTACHED UNIT	CONTAINER IS ENTY
то:	SESHOOL SEST NO.	TOR 90 DA

vanishing a second of the seco	allari a 4	- Amount
25 dozen Glacier Point Oysters 1 Shipping charges Fedex overnight and packaging shipped 6/19/18 9am at 35 degrees F Fedex overnight	6.00 150.00	150 150



17. Obtain invoices and inventory for the product for

the time period of interest

Product of Interest:

Appendix 13: Traceback Information Gathering Worksheet

This worksheet can be used as a tool for gathering product-specific information. Tasks from the list below should be selected based on what is applicable for the outbreak.

lin	Timeframe of Interest:						
	Investigational Traceback						
	Traceback Task	Notes					
1.	Establishment name and address						
	Epi data (to share with industry as needed)						
2.	Identify the shelf life and average daily use of the product						
3.	Determine the regular suppliers or distributed for the product of interest during the time frame of interest (include manufacturer name and production facility address)						
4.	Collect product identifiers (brand, food type, size, container type, lot codes, UPC, SKY, PLU, production dates, pull dates) for the product of interest						
14.	Collect lot codes, sell-by dates, and/or use-by dates for these products						
15.	Obtain clear digital photos of product or label, if possible.	Send photos via email					
16.	Document how the product is received (box description, fresh/frozen)						

Send invoices via email

	Traceback Task	Notes
18.	Determine how and when the product is ordered and how often the firm receives the product (frequency, specific days of the week, etc.)	
19.	Determine or estimate transportation time from supplier to point-of-service	
20.	Determine the quantity in shipment in the facility (typically and for the timeframe of interest) and if inventory is taken regularly (specific day of the week, daily, etc.)	
21.	Determine how much (if any) of the previous shipments is left over when new shipments are received and if first-in first-out (FIFO) rotation policy is standard and how closely it's adhered to	
22.	Determine if the firm received any non-routine shipments of the product of interest	
23.	Identify any on-site handling/preparation/repacking that created opportunities for cross contamination or mishandling at the facility	
24.	Identify if anything affected normal handling or ordering of the implicated product	
25.	If records are not available on-site, determine location where they may be stored and request needed information (by phone, fax, email, etc.)	



Appendix 14: Resources

Minnesota Department of Health (http://www.health.state.mn.us)

- Foodborne Illness (https://www.health.state.mn.us/diseases/foodborne/)
- Waterborne Illness (https://www.health.state.mn.us/diseases/waterborne/)
- Zoonotic Diseases: Disease Transmitted from Animals to Humans (https://www.health.state.mn.us/diseases/animal/zoo/)
- <u>Licensing: Food, Pools, and Lodging Services</u>
 (https://www.health.state.mn.us/communities/environment/food/license/)

Centers for Disease Control and Prevention (http://www.cdc.gov/ncezid/dfwed/)

State and Local Environmental Health Delegated Agencies

- <u>Licensing Jurisdiction: Food, Pools, and Lodging Services</u>
 (https://www.health.state.mn.us/communities/environment/food/license/delegation.
 html)
- Minnesota State and Local Food, Pools and Lodging Contacts (PDF)
 (https://www.health.state.mn.us/communities/environment/food/docs/license/locals_pdf)

Map of Field Services Epidemiologists (https://www.health.state.mn.us/about/org/idepc/epis.html)

Minnesota State Duty Officer

Duty Officer may have information on an outbreak/injury that was reported after hours

- Metro: 651-649-5451 (24 hour)
- Statewide: 800-422-0798 (24 hour)

Foodborne & Waterborne Illness Hotline

- Reporting Suspected Foodborne and Waterborne Illness (https://www.health.state.mn.us/diseases/foodborne/reporting)
 - Call to report foodborne illness
 - 651-201-5655
 - Toll-free statewide
 - **1**-877-366-3455
 - 1-877-FOOD ILL

- Submit an online <u>Foodborne and Waterborne Illness</u> (https://redcap.health.state.mn.us/redcap/surveys/?s=FJXMYFLXTH)
- Email
 - health.foodill@state.mn.us